

















Oil Industry Segment Update

Kent Avery

PBF Energy

Lee K. Johnson

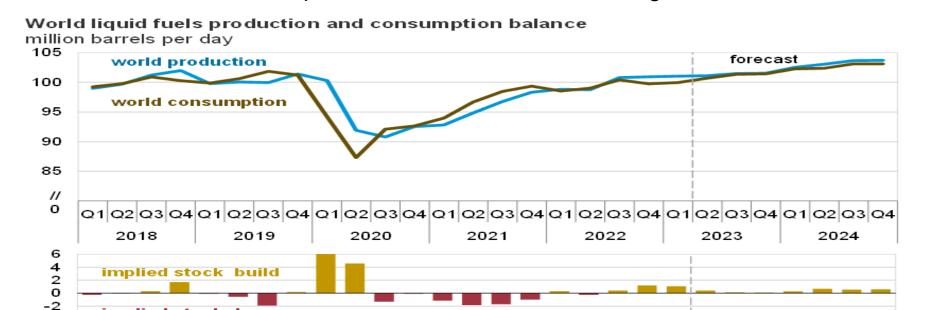
Hess Corporation

Rail Energy Transportation Advisory Committee Surface Transportation Board

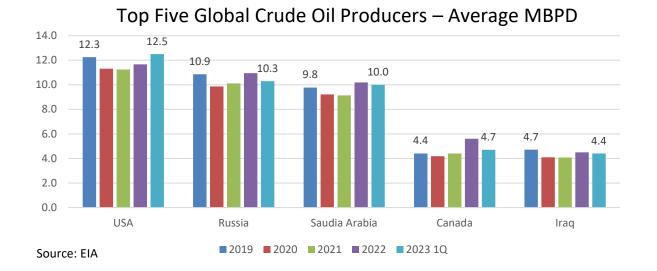
April 26, 2023

Global Production and Consumption

Top Five Producers and WTI Pricing



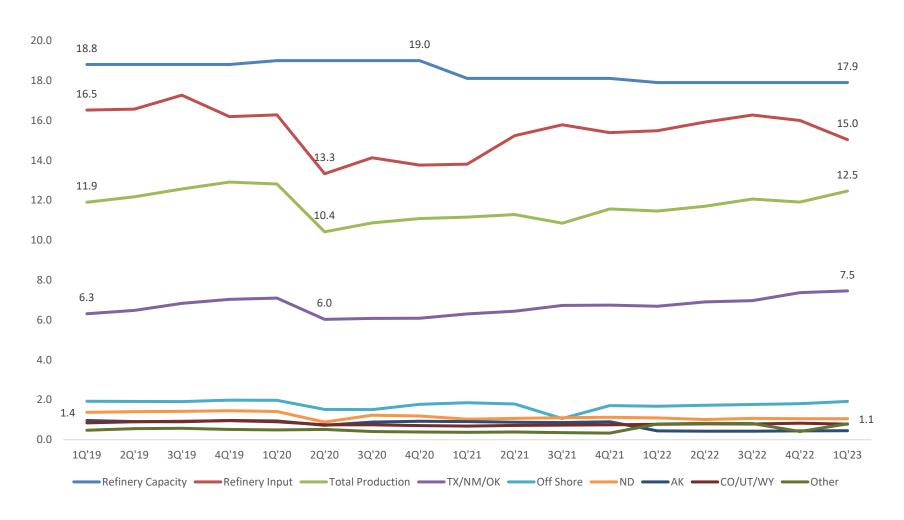




implied stock draw

WTI Prices						
	<u>Averages</u>	<u>i</u>				
2019	\$56.99	Actual				
2020	\$39.16	Actual				
2021	\$68.13	Actual				
2022	\$94.91	Actual				
2023	\$77.10	Forecast				
2024	\$71.57	Forecast				
Jan '23	\$78.12	Actual				
Feb '23	\$76.83	Actual				
Mar '23	\$73.45	Actual				
4/14/23	\$82.52	Actual				

Total US Refinery Input and Crude Oil Production MBPD



Total CBR

US Domestic and Canada to US



2022 Crude by Rail - Barrels					
		Annual Barrels	<u>%</u>	Annual Barrels	<u>%</u>
Canada to US				43,685,000	47.1%
	East Coast	3,546,000	8.1%		
	Midwest	3,137,000	7.2%		
	Gulf Coast	27,819,000	63.7%		
	West Coast	9,183,000	21.0%		
Midwest - PADD 2				39,862,000	43.0%
	East Coast	9,770,000	24.5%		
	West Coast	30,045,000	75.4%		
	Gulf Coast	47,000	0.1%		
Gulf - PADD 3				188,000	0.2%
	West Coast	188,000	100.0%		
Rocky Mountains - PADD 4				8,945,000	9.7%
	Gulf Coast	<u>8,945,000</u>	100.0%		
	Total	92,680,000			100.0%

Source: EIA

This and That

- Global crude oil production and consumption continue to grow eia
- US remains #1 crude oil producer now exceeding pre-pandemic level eia

```
US Total 12.5 MBPD TX/NM/OK 7.5 MBPD 59.7%
```

Offshore 1.9 MBPD 15.4%
ND 1.0 MBPD 8.4%

CO/UT/WY 0.8 MBPD 6.2%
Other 1.3 MBPD 10.3%

- Crude oil rig count run rate is flat and down 17.3% from pre-pandemic eia
- US refinery capacity is down 1.1 MBPD from 2020 level eia
- RETAC shipper team plans to broaden the Oil Update scope to include refined product by rail in addition to oil market and CBR information
- The plan is to present to the findings of a new downstream rail service survey at the Fall RETAC meeting
- Questions?