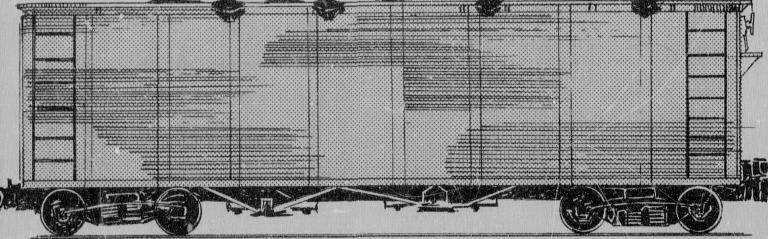
631550	CLASS H RAILROADS
annu	CONSTRUCTION CONSTRUCTION
	MAR 3 1 1975
rebor	ADMINISTRATIVE SERVICES
	125005075MANUFACRY ~~ 2 631550 MANUFACTURERS RY CD. 2850 S BROADWAY ST. LOUIS, MD. 63118
	MANUFACTURERS RY CO. 2850 S BROADWAY



io the Interstate Commerce Commission

FOR THE YEAR ENDED DECEMBER 31, 1974

NOTICE

1. This Form for annual report should be filled out in triplicate and two copies returned to the Interstate Commerce Commission, Bureau of Accounts, Washington, D.C. 20423, by March 31 of the year following that for which the report is made. Attention is specially directed to the following provisions of Part 1 of the Interstate Commerce Act:

Sec. 20. (1) The Commission is hereby authorized to require annual, periodical, or special reports from carriers, lessors, * * * (as defined in this section), to prescribe the manner and form in which such reports shall be made, and to require from such carriers, lessors, * * specific and full, true, and correct answers to all questions 'pon which the Commission may deem information to be necessary, classifying such carriers, lessors, * * as it may deem proper for any of these purposes. Such annual reports shall give an account of the affairs of the carrier, lessor, * * in such form and detail as may be prescrib. J by the Commission.

(2) Said annual reports shall contain all the required information for the period of twelve months ending on the 31st day of December in each year, unless the Commission shall specify a different date, and shall be made out under oath and filed with the Commission at its office in Washington within three months after the close of the year for which report is made, unless additional time be granted in any case by the Commission.

(7) (b). Any person who shall knowingly and willfully make, cause to be made, or participate in the making of any false entry in any annual or other report required under the section to be filed, * * or shall knowingly or willfully file with the Commission any false report or other document, shall be deemed guilty of a misdemeanor and shall be subject, upon conviction in any court of the United States of competent jurisdiction, to a fine of not more than five thousand dollars or imprisonment for not more than two years, or both such fine and imprisonment **.

(7) (c). Any carrier or lessor, * * * or any officer, agent, employee, or representative thereof, who shall fail to make and file an annual or other report with the Commission within the time fixed by the Commission, or to make specific and full, true, and correct answer to any question within thirty days from the time it is lawfully required by the Commission so to do, shall forfeit to the United States the sum of one hundred dollars for each and every day it shall continue to be in dofault with respect thereto.

(8). As used in this vection * * * the term "carrier" means a common carrier subject to this part, and includes a receiver or trustee of such carrier, and the term "lessor" means a person owning a railroad, a water line, or a pipe line; leased to and operated by a common carrier subject to this part, and includes a receiver or trustee of such lessor. * **.

The respondent is further required to send to the Bureau of Accounts, immediately upon preparation, two copies of its latest annual report to stockholders. See scheduled 108, page 3.

2. The instructions in this Form should be carefully observed, and each question should be ans vered fully and accurately, whether it has been answered in a previous annual report or not. Except in cases where they are specifically authorized, cancellations, arbitrary check marks, and the like should not be used either as partial or as entire answers to inquiries. If any inquiry, based on a preceding inquiry in the present report form is, because of the answer rendered to such preceding inquiry, inapplicable to the person or corporation in whose behalf the report is made, such notation as "Not applicable; see pageschedule (or line) number--" should be used in answer thereto, giving precise reference to the portion of the report showing the facts which make the inquiry inapplicable. Where the word "none" truly and completely states the fact, it should be given as the answer to any particular inquiry or any particular portion of an inquiry. Where dates are called for, the month and day should be stated as well as the year. Customary abbierations may be used in stating dates.

3. Every annual report should, in all particulars, be complete in itslef, and references to the returns of former years should not be made to take the place of required entries except as herein otherwise specifically directed or authorized.

4. If it be necessary or desirable to insert additional statements, typewritten or other, in a report, they should be legibly made on durable paper and, wherever practicable, on sheets not larger than a page of the Form. Inserted sheets should be securely attached preferably at the inner margin; attachment by pins or clips is insufficient.

5. All entries should be made in a permanent black ink. Those of a contrary character should be indicated in parentheses. Items of an unusual character should be indicated by appropriate symbol and footnote.

6. Money items except averages, throughout the annual report form should be shown in WHOLE DOLLARS adjusted to accord with footings. Totals for amounts reported in subsidiary accounts included in supporting schedules must be in agreement with related primary accounts.

7. Each respondent should make its annual report to this Commissiin triplicate, retaining one copy in its files for reference in ca correspondence with regard to such report becomes necessary. For th reason three copies of the Form are sent to each corporatic concerned.

8. Railroad corporations, mainly distinguished as operatin companies and lessor companies, are for the purpose of report to ti Interstate Commerce Commission divided into classes. An operatin company is one whose officers direct the business of transportation ar whose books contain operating as well as financial accounts; and, *lessor company*, the property of which being leased to and operated to another company, is one that maintains a separate legal existence ar keeps financial but not operating accounts. In making reports, less companies use Annual Report Form R-4

Operating companies (including switching and terminal) are broad classified, with respect to their operating revenues, according to the following general definitions:

Class I companies are those having annual operating revenues of \$5,000,000 or more. For t class, Annual Report Form R-1 is provided.

Class II companies are those having annual operating revenues below \$5,000,000. For t class, Annual Report Form R-2 is provided.

In applying this classification to any switching or terminal compa. which is operated as a joint facility of owning or tenant railways, tl sum of the annual railway operating revenues, the joint facility re income, and the returns to joint facility credit accounts in operatin expenses, shall be used in determining its class.

Switching and terminal companies are further classified as:

Class S1. Exclusively switching. This class of companies includes all those performi switching service only, whether for joint account or for revenue.

Class S2. Exclusively terminal. This class of companies includes all companies furnishi terminal trackage or terminal facilities only, such as union passenger or freight station stockyards, etc., for which a charge is made, whether operated for joint account or for revent. In case a bridge or ferry is a part of the facilities operated by a terminal company, it should included under this heading.

Class S3. Both switching and terminal. Companies which perform both a switching and terminal service. This class of companies includes all companies whose operations cover be switching and terminal service, as defined above.

Class S4. Bridge and ferry. This class of companies is confined to those whose operations a limited to bridges and ferries exclusively.

Class S5. Mixed. Companies performing primarily a switching or a terminal service, but whi also conduct a regular freight or passenger traffic. The revenues of this class of comparinclude, in addition to switching or terminal revenues, those derived from local passeng service, local freight service, participation in through movement of freight or passenger traffiother transportation operations, and operations other than transportation.

9. Except where the context clearly indicates some other meaning, the following terms when used in this Form have the meanings below states

COMMISSION means the Interstate Commerce Commission RESPONDENT means the person or corporation in whose behalf th report is made. THE YEAR means the year ended December 31 for whice the report is made. THE CLOSE OF THE YEAR means the close of busines on December 31 of the year for which the report is made; or, in case th report is made for a shorter period than one year, it means the close of the period covered by the report. THE BEGINNING OF THE YEAR means th beginning of business on January 1 of the year for which the report made; or, in case the report is made for a shorter period than one yea it means the beginning of the period covered by the report. TH PRECEDING YEAR means the year ended December 31 of the year new preceding the year for which the report is made. THE UNIFORM Syster in Part 1201 of Title 49, Code of Federal Regulations, as amended

10. All companies using this Form should complete all schedules with the following exceptions, which should severally be completed b the companies to which they are applicable:

Schedules restricted to Switching and Terminal Companies		Schedules restricted to the than Switching and Terminal Companies		
Schedule	2217	Schedule	221	
"	2701	**	260	

ANNUAL REPORT

OF

(Full name of the respondent) 125005075MANUFACRY---2 Manufacturers Railway Company 2850 South Broadway St. Louis, Missouri 63118

FOR THE

YEAR ENDED DECEMBER 31, 1974

Name, official title, telephone number, and office address of officer in charge of correspondence with the Commission regarding this report:

63118

(Name) V. P. Judge (Title) Treasurer & Controller

(Telephone number) <u>314-664-5600</u> (Area code) (Telephone number)

(Office address) 2850 South Broadway St. Louis, Missouri (Street and number, City, State, and ZIP code)

SPECIAL NOTICE

The attention of the respondent is directed below to certain particulars, if any, in which this report form differs from the corresponding form for the preceding year. It should be understood that mention is not made of necessary substitutions of dates or, in general, such other things as simple modifications intended to make requirements clearer, other minor adjustments, and typographical corrections.

This report, formerly designated Form C, has been reduced in size to make it easier to complete, convenient to handle and permit the use of standard copy machines to reproduce the reports.

The following changes in format have been made to facilitate better reporting and analysis:

A table of contents has been added.

Financial statements, Schedules 300 (formerly 1801) and 305 (formerly 1901) have been repositioned to follow the balance sheet. Schedule 200.

Pages 4 and 5: Schedule 200. Comparative General Balance Sheet.

Account numbers 714, 744, 762 and 786 have been added to conform with the provisions of Docket No. 34178 (Sub-No. 2) Accounting for Income Taxes-Interperiod Tax Allocation (Deferred Taxes). Provision has also been made to report undistributed earnings from certain investments in account 721, in accordance with Docket No. 35949 The Equity Method of Accounting for Certain Long-Term Investments in Common Stocks.

Pages 7, 8 and 9: Schedule 300. Income Account for the Year.

In accordance with Docket No. 34178 (Sub-No. 2), account numbers 533 and 591 have been added. In addition, the schedule has been revised to incorporate interperiod tax allocation in accordance with the same proceeding. Also, in conformity with Docket No. 35949, provision has been made to report equity in earnings (losses) of affiliated companies; account 590 has been amended to read, "Income taxes on extraordinary and prior period items" and a footnote added to show the effect of deferred taxes on prior years net income as reported in annual reports to the Commission.

Page 10: Schedule 305. Retained Income-Unappropriated.

This schedule has been revised in accordance with Docket No. 35949.

Page 10A: Schedule 350. Railway Tax Accruals.

This is a new schedule designed to consolidate reporting of tax data that was formerly reported in Schedule 1801.

Page 17A: Schedule 1003. Investments in Common Stocks of Affiliated Companies.

This schedule has been added to conform with the provisions of Docket No. 35949.

For sale by the Superintendent of Documents, U.S. Government Printing Office, Washington, D.C. 20402 - Price \$1.30

TABLE OF CONTENTS

	Schedule No.	Page
Identity of Respondent	101	2
Stock holders	107	3
Stockholders Reports	108	3
Comparative General Balance Sheet	200 300	4
Retained Income—Unappropriated	305	10
Railway Tax Accruals	350	10A
Funded Debt Unmatured	670	11
Capital Stock	690	11
Receivers' and Trustees' Securities	695	11
Road and Equipment Property	701	13
Proprietary Companies	801	14
Amounts Payable To Affiliated Companies	901	14
Equipment Covered By Equipment Obligations	902	14
General Instructions Concerning Returns In Schedules 1001 and 1002	1001	15
Investments In Affiliated Companies Other Investments	1001	16 16
Investments in Common Stocks of Affiliated Companies	1002	17A
Securities, Advances, and Other Intangibles owned or controlled Through Nonreporting Carrier	1005	1.1.1
and Noncarrier Subsidiaries	1201	18
Depreciation Base and Rates-Road and Equipment Owned And Used And Leased From Others	1302	19
Depreciation Base and Rates-Road and Equipment Leased to Others	1303	20
Depreciation Reserve-Road and Equipment Owned And Used	1501	21
Depreciation Reserve-Road and Equipment Leased To Others	1502	22
Depreciation Reserve-Road and Equipment Leased From Others	1503	23
Amortization of Defense Projects	1605	24
Depreciation Reserve-Misc. Physical Property	1607	25
Capital Surplus Retained Income—Appropriated	1608 1609	25 25
Loans and Notes Payable	1701	26
Debt in Default	1702	26
Other Deferred Charges	1703	26
Other Deferred Credits	1704	26
Dividend Appropriations	1902	27
Railway Operating Revenues	2001	27
Railway Operating Expenses	2002	28
Misc. Physical Properties	2002	28
Misc. Rent Income	2003	28
Misc. Rents	2102 2103	29 29
Income From Nonoperating Property	2103	29
Mileage OperatedAll Tracks	2202	30
Mileage Operated-By States	2203	30
Rents Receivable	2301	31
Rents Payable	2302	31
Contributions From Other Companies	2303	31
Income Transferred To Other Companies	2304	31
Employees, Service, And Compensation	2401	32
Consumption Of Fuel By MotivePower Units Compensation of Officers, Directors, Etc	2402 2501	32 33
Payments For Services Rendered By Other Than Employees	2502	33
Statistics of Rail—Line Operations	2601	34,
Revenue Freight Carried During The Year	2602	3.5
Switching And Terminal Traffic and Car Statistics	2701	36
Inventory of Equipment	2801	37
Important Changes During The Year	2900	38
Verification		39
Memoranda		40
Correspondence		40
Corrections		40
Filed With A State Commission: Road and Equipment Property	701	41
Railway Operating Expenses	2002	42
Misc. Physical Properties	2003	42
Statement of Track Mileage	2301	43
Rents Receivable	2302	43
Rents Payable	2303	43
Contributions From Other Companies	2304	43
Income Transferred To Other Companies	2305	43
Index		

2

Road Initials MRS

101. IDENTITY OF RESPONDENT

1. Give the exact name* by which the respondent was known in law at the close of the year Manufacturers Railway Company

2. State whether or not the respondent made an annual report to the Interstate Commerce Commission for the preceding year, or for any part thereof. If so, in what name was such report made? <u>Yes</u>. <u>Manufacturers Railway Company</u>

3. If any change was made in the name of the respondent during the year, state all such changes and the dates on which they were made None

5. Give the titles, names, and office addresses of all general officers of the respondent at the close of the year. If there are receivers who are recognized as in the controlling management of the road, give also their names and titles, and the location of their offices.

Line No.	Title of general officer (a)	(b)						
3	President Executive Vice president Secretary Treasurer & Controlle	Roy W. Chapman George K. Bennett Eldon D. Harris r Vincent P. Judge	2850 So. Broadway, St. Louis, Mo.6311 2850 So. Broadway, St. Louis, Mo. 63118 2850 So. Broadway, St. Louis, Mo. 63118 2850 So. Broadway, St. Louis, Mo. 63118					
5 6 7	Controller or auditor Attorney or general counsel_ ASST VICE Pres		2850 So. Broadway, St. Louis, Mo. 63118					
9 10	General superintendint Truc One extension Same General passenger agence	0	2850 So. Broadway, St. Louis, Mo. 63118					
11 12 13	General land agent Chief engineer	William G. Reppell	2850 So. Broadway, St. Louis, Mo. 63118					

6. Give the names and office addresses of the several directors of the respondent at the close of the year, and the dates of expiration of their respective terms.

e Name of director (a)	Office address (b)	Term expires (c)
August A. Busch, Jr.	St. Louis, Missouri	April 1, 1975
La mat A Ducah TTT	St. Louis, Misssouri	April 1, 1975
	St. Louis, Missouri	April 1, 1975
Fagene F. Williams, Jr	St. Louis, Missouri	April 1, 1975
Roy W. Chapman	St. Louis, Missouri	April 1, 1975
Fred L. Kuhlmann	St. Louis, Missouri	April 1. 1975
Walter C. Reisinger	St. Louis, Missouri	April 1, 1975
Ralph W. Schmidt	St. Louis, Missouri	April 1, 1975
Adalbert von Gontard	St. Louis, Missouri	April 1, 1975
Donald S. McDonald		

7. Give the date of incorporation of the respondent <u>Acril 1/</u>, <u>18878</u>. State the character of motive power used <u>Diesel Electric</u> 9. Class of switching and terminal company <u>II</u>

10. Under the laws of what Government, State, or Territory was the respondent organized? If more than one, name all. Give reference to each statute and all amendments thereof, effected during the year. If previously effected, show the year(s) of the report(s) setting forth details. If in bankruptcy, give court of jurisdiction and dates of beginning of receivership or trusteeship and of appointment of receivers or trustees <u>General Laws State of</u> Missouri

11. State whether or not any corporation or association or group of corporations had, at the close of the year, the right to name the major part of the board of directors, managers, or trustees of the respondent; and if so give the names of all such corporations and state whether such right was derived through (a) title to capital stock or other securities issued or assumed by the respondent, (b) claims for advances of funds made for the construction of the road and equipment of the respondent, or (c) express agreement or some other source Yes (a) Title to capital stock-Anheuser-Busch, Inc.

12. Give hereunder a history of the respondent from its inception to date, showing all consolidations, mergers, reorganizations, etc., and if a consolidated or merging corporation give like particulars for all constituent and subconstituent corporations. Describe also the course of construction of the road of the respondent, and its financing Not a consolidated or merging company

* Use the initial word the when (and only when) it is a part of the name, and distinguish between the words railroad and railway and between company and corporation.

Road Initials MRS

107. STOCKHOLDERS

Give the names of the 30 security holders of the respondent who, at the date of the latest closing of the stock book or compilation of list of stockholders of the respondent (if within 1 year prior to the actual filing of this report), had the highest voting powers in the respondent, showing for each his address, the number of votes which he would have had a right to cast on that date had a meeting then been in order, and the classification of the number of votes to which he was entitled, with respect to securities held by him, such securities

Year 19 74

being classified as common stock, second preferred stock, first preferred stock, and other securities, stating in a footnote the names of such other securities (if any). If any such holder held in trust, give (in a footnote) the particulars of the trust. In the case of voting trust agreements give, as supplemental information on page 38, the names and addresses of the 30 largest holders of the voting trust certificates and the amount of their individual holdings. If the stock book was not closed or the list of stockholders compiled within such year, show such 30 security holders as of the close of the year.

			Number of	WITH F	NUMBER OF VOTES, CLA WITH RESPECT TO SECU ON WHICH BASED		URITIES	
Line	Name of security holder Address of security holder		votes to which security	Stocks			Other	
No.	France of security holder	Address of security holder	holder was	Common	PREFERRED		securities with	
	(a)	(b)	entitled (c)	(d)	Second (e)	First (f)	voting power (g)	
1	Anheuser-Busch, Inc.	721 Pestalozzi St	72 1.00	7.2 1.00		<u> </u>		
23		St. Louis, Mo. 63118	13,480	13,480			-	
4								
5 6								
7								
8								
9 10								
11								
12 13								
14								
15	*							
16								
18								
19 20	Tel Maria		24				<u> </u>	
21								
22								
23 24								
25								
26 -								
28								
29 -	<u> </u>							
30 1.		Footnotes and Remarks			*****			
	The respondent is required to send to t	108. STOCKHOLDERS REPOR		on, two copi	es of its la	test annu	l report to	
		eck appropriate box:						
	1] Two copies are attached to this rep	ort.					
	I] Two copies will be submitted	(date	:)				
	1	X] No annual report to stockholders is						

Railroad Annual Report R-2

V

	Road	Initials MRS	Year 19 71
2	200. COMPARATIVE GENERAL BALANCE SHEET—ASSETS tructions covering this schedule, see the text pertaining to General Balance Sheet Accounts in the Uniform System of Accounts for R consistent with those in the supporting schedules on the pages indicated. The entries in column (c) should be restated to conform w	ath the accounting require	ments tonores in condition
The e	entries in the short column (a) should be deducted from those in column (a) in order to obtain corresponding entries for column (b). All contra entries here	under should be indicated
ine	Account or item	Balance at close	Balance at beginning of year
No.	(a)	of year (b)	(c)
	CURRENT ASSETS	s	\$
		600,283	704,498
1	(701) Cash	989,417	685,000
2	(702) Temporary cash investments		
3	(703) Special deposits (704) Loans and notes receivable		8,299
5	(704) Loans and notes receivable	596,207	552,401
6	(705) France, car service and other balances by	338,421 32,985	342,121 25,387
7	(707) Miscellaneous accounts receivable	32,985	25,387
8	(708) Interest and dividends receivable	5,435	2,688
9	(709) Accrued accounts receivable	93,329	87,631
10	(710) Working fund advances	2,055	2,022
11	(711) Prepayments	28,201	13,276
12	(712) Material and supplies	220,706	134,879
13	(713) Other current assets		
14	(714) Deferred income tax charges (p. 10A)		
15	Total current assets	2,907,039	2,558,235
	SPECIAL FUNDS (a1) Total book assets at close of year (a2) Respondent's own issued included in (a1)		
16	(715) Sinking funds		
17	(716) Capital and other reserve funds		
8	(717) Insurance and other funds		
19	Total special funds		
	INVESTMENTS	1,276,250	1.046.250
20	(721) Investments in affiliated companies (pp. 16 and 17)	1,276,250 1,262,710	1,046,250
21	Undistributed earnings from certain investments in account 721 (p. 17A)	192029110	1.850
22	(722) Other investments (pp. 16 and 17)		
23	(723) Reserve for adjustment of investment in securities-Credit	2.538.960	2,138,244
24	Total investments (accounts 721, 722 and 723)	2,230,900	<u>Cg 1 1 2 1 1 1 1 1 1 1 1 1 1 1 1 1 1 1 1 </u>
	PROPERTIES	2.458.581	2,407,059
25	(731) Road and equipment property: Road	1,817,877	1,792,713
26	Equipment		
27	General expenditures		
28	Other elements of investment	59,204	17,925
29	Construction work in progress	4.335.662	4.217.697
30	Totai (p. 13)	55.944	53.988
31	(732) Improvements on leased property: Road	33.746	34.407
32	Equipment		
33	General expenditures	89,690	88.395
34	Total (p. 12) Total transportation property (accounts 731 and 732)	4.425.352	4.306.092
35	(735) Accrued depreciation—Road and equipment (pp. 21 and 22)	(1, 447, 454)	(1,402,458
36	(735) Accrued depreciation—Koad and equipment (pp. 21 and 22)		
37	Recorded depreciation and amortization (accounts 735 and 736)	(1.447.454)	(1,402,458
38	Total transportation property less recorded depreciation and amortization (line 33 less line 36)	2.977.898	2.903.634
39 40	(737) Miscellaneous physical property	380,192	380,192
	(73) Miscellaneous physical property (p. 25)	(163, 614)	(149,644
41	Miscellaneous physical property less recorded depreciation (account 737 less 738)	216,578	230,548
42	Total properties less recorded depreciation and amortization (line 37 plus line 40)	3, 194, 476	3,134,182
13	OTHER ASSETS AND DEFERRED CHARGES	49,177	6,800
44	(741) Other assets	+79-11	1
45	(742) Unamortized discount on long-term debt	12,068	61,323
46	(743) Other deferred charges (p. 26)	12,000	
And in case of the local division of the loc	(744) Accumulated deferred income tax charges (p. 10A)	(7 0).5	68 100
47	Total other assets and deferred charges		1 00.123

Note .-- See page 6 for explanatory notes, which are an integral part of the Comparative General Balance Sheet.

Road Ini	tials	MRS
----------	-------	-----

Year 19 74

200 COMPARATIVE GENERAL BALANCE SHEET -- MABILITIES AND SHAREHOLDERS' EQUITY

For instructions covering this schedule, see the text pertaining to General Balance Sheet Accounts in the Uniform System of Accounts for Railroad Companies. The entries in this balance sheat should be consistent with those in the supporting schedules on the pages indicated. The entries in colutra (c) should be restated to conform with the account requirements followed in column (b). The entries in short column (a) should reflect total book liability at close of year. The entries in the short column (a2) should be deducted from those in column (a1) in order to obtain corresponding entries for column (b). All contra entries hereunder should be indicated in parenthesis.

Line No.	Account or item	Account or item (a)			Balance at beginning of year (c)
	CURRENT LIABILITIES			(b) \$	s
50	(751) Loans and notes payable (p. 26)				
51	(752) Traffic car service and other balances-Cr.				
52	(752) France can service and other balances cr			211,185	405,338
53	(754) Miscellaneous accounts payable			3,079	2,779
54	(755) Interest matured unpaid				
55	(756) Dividends matured unpaid				
56	(757) Unmatured interest accrued				
57	(758) Unmatured dividends declared				
58	(759) Accrued accounts payable			528,339 171,720 24,261	347,908
59	(760) Federal income taxes accrued			171.720	14.841
60	(761) Other taxes accrued			24.261	347,908 14,844 18,874
61	(762) Deferred income tax credits (p. 10A)				
62	(763) Other current liabilities		General de la		
63	Total current liabilities (exclusive of long-term debt due within one year)			938,584	789,743
03	LONG-TERM DEBT DUE WITHIN ONE YEAR	(al) Total issued	(a2) Held by or	Provide State Stat	
			for respondent		
64	(764) Equipment obligations and other debt (pp. 11 and 14)LONG-TERM DEBT DUE AFTER ONE YEAR	(al) Total issued	(a2) Held by or for respondent		
65	(765) Funded debt unmatured (p. 11)	La contraction of the second s			
66	(766) Equipment obligations (p. 14)				
67	(767) Receivers' and Trustees' securities (p. 11)				
68	(768) Debt in default (p. 26)				
69	(769) Amounts payable to affiliated companies (p. 14)			Constant and	and an inter Days in more a low or not take the provided in
70	Total long-term debt due after one year				
	RESERVES				
71	(771) Pension and welfare reserves				
72	(772) Insurance reserves				
73	(774) Casualty and other reserves				
74	Total reservesOTHER LIABILITIES AND DEFERRED CREDITS	······		and the classification of the second second	
75	(781) Interest in default				
76	(782) Other liabilities				10,080
77	(783) Unamortized premium on long-term debt				
78	(784) Other deferred credits (p. 26)			39,136	
79	(785) Accrued depreciation-Leased property (p. 23)		a fair a sair an	19.877	16,769
80	(786) Accumulated deferred income tax credits (p. 10A)			202.954	
81	Total other liabilities and deferred credits			261.967	26.849
	SHAREHOLDERS' EQUITY Capital stock (Par or stated value)	(al) Total issued	(a2) Held by or for company		
82	(791) Capital stock issued: Common stock (p. 11)	13,480		1,348,000	1,348,000
83	Preferred stock (p. 11)			. 0.110	
84	Total			1349 000	
85	(792) Stock liability for conversion	<u> </u>		1 1	
86	(793) Discount on capital stock		10 22 1 10		1 2 21 0 200
87	Total capital stock Capital surplus			1,348,000	1,348,000
88	(794) Premiums and assessments on capital stock (p. 25)				
89	(795) Paid-in-surplus (p. 25)			483	1.0-
90	(796) Other capital surplus (p. 25)			403	40
91	Total capital surplus				40
	(797) Retained income Zopportigio / ////Indistributed earning (798) Retained income Unappropriated (p. 10)	ogs from	ffiliate	1,262,710	1,090,144
92	(797) Retained income Appropriation of My Undistributed earning	2 686	manical	4,889,976	4,643,565
93	(798) Retained income-Unappropriated (p. 10)	COL	apantes.	6.152.686	5,733,709
94				7,501,169	7,082,192
95	Total shareholders' equity	1		8,701,720	7.898.78
96	TOTAL LIABILITIES AND SHAREHOLDERS' EQUITY		hich are an integ		1

Road Initials MRS

Year 19 74

COMPARATIVE GENERAL BALANCE SHEET-EXPLANATORY NOTES

The notes listed below are provided for the purpose of disclosing supplementary information concerning matters which have an important effect on the financial condition of the carrier. The carrier shall give the particulars called for herein and where there is nothing to report, insert the word, "None"; and in addition thereto shall enter in separate notes with suitable particulars other matters involving material amounts of the character commonly disclosed in financial statements under generally accepted accounting and reporting principles, except as shown in other schedules. This includes explanatory statements explaining (1) the procedure in accounting for pension funds including payments to trustees and recording in the accounts pension costs, indicating whether or not consistent with the prior year, and state the amount, as nearly as practicable, of unfunded past service cost; (2) service interruption insurance policies and indicate the amount of indemnity to which respondent will be entitled for work stoppage losses and the maximum amount of additional premium respondent may be obligated to pay in the event such losses are sustained by other railroads; (3) particulars concerning obligations for stock purchase options granted to officers and employees; and (4) what entries have been made for net income or retained income restricted under provisions of mortgages and other arrangements.

1. Show under the estimated accumulated tax reductions realized during current and prior years under section 168 (formerly section 124—A) and under section 167 of the Internal Revenue Code because of accelerated amortization of emergency facilities and accelerated depreciation of other facilities and also depreciation deductions resulting from the use of the new guideline lives, since December 31, 1961, pursuant to Revenue Procedure 62-21 in excess of recorded depreciation. The amount to be shown in each case is the net accumulated reductions in taxes realized less subsequent increases in taxe- due to expired or lower allowances for amortization or depreciation as a consequence of accelerated allowances in earlier years. Also, show the estimated accumulated net income tax reduction realized since December 31, 1961, because of the investment tax credit authorized in the Revenue Act of 1962. In the event provision has been made in the accounts through appropriations of surplus or otherwise for the contingency of increase in future tax payments, the amounts thereof and the accounting performed should be shown. (a, Estimated accumulated net reduction in Federal income taxes since December 31, 1949, because of accelerated amortization of emergency

facilities in excess of recorded depreciation under section 168 (formerly section 124—A) of the Internal Revenue Code <u>None</u> (b) Estimated accumulated savings in Federal income taxes resulting from computing book depreciation under Commission rules and computing tax depreciation using the items listed below <u>\$202,954</u>

-Accelerated depreciation since December 31, 1953, under section 167 of the Internal Revenue Code.

-Guideline lives since December 31, 1961, pursuant to Revenue Procedure 62-21.

(d) Estimated accumulated net reduction in Federal income taxes because of accelerated amortization of certain rolling stock since December 31, 1969, under provisions of Section 184 of the Internal Revenue Code ______

(e) Estimated accumulated net reduction of Federal income taxes because of amortization of certain rights-of-way investment since December 31, 1969, under the provisions of Section 185 of the Internal Revenue Code _______

2. Amount of accrued contingent interest on funded debt recorded in the balance sheet:

Description of obligation	Year accrued	Account No.	Amount
	N O	NE	\$
			\$

3. As a result of dispute concerning the recent increase in per diem rates for use of freight cars interchanged, settlement of disputed amounts has been deferred awaiting final disposition of the matter. The amounts in dispute for which settlement has been deferred are as follows:

	As re	corded on books		
	Amount in	Ассоц	Account Nos.	
Item	dispute	Debit	Credit	recorded
Per diem receivable Per diem payable Net amount	\$\$	****	*****	\$

loss carryover on January 1 of the year following that for which the report is made _____

Road	Initials	MRS	i cai i s	74
		MRS		.11

300. INCOME ACCOUNT FOR THE YEAR

1. Give the Income Account of the respondent for the year in accordance with the rules prescribed in the Uniform System of Accounts for Railroad Companies. All contra entries hereunder should be indicated in parentheses.

2. Any unusual accruals involving substantial amounts included in resents the earnings column (b) on lines 7 to 57, inclusive, should be fully explained in a the equity method. footnote.

3. Line 28 includes only dividends from investments accounted for under the cost method. Line 34 includes only dividends accounted for under the equity method. Line 35 includes the undistributed earnings from investments accounted for under the equity method. Line 36 represents the earnings (losses) of investee companies accounted for under the equity method.

Line No.	I tem (a)		Amount for current year (b)
	ORDINARY ITEMS		\$
	OPERATING INCOME		
	RAILWAY OPERATING INCOME		2 817 511
1	(501) Railway operating revenues (p. 27)		3,817,511 3,240,578
2	(531) Railway operating expenses (p. 28)		576,933
3	Net revenue from railway operations		
4	(532) Railway tax accruals	· · · · · · · · · · · · · · · · · · ·	784,213
5	(533) Provision for deferred taxes (Loss)		52,281
6	Railway operating income		(259,561)
	RENT INCOME		642,265
7	(503) Hire of freight cars and highway revenue equipment-Credit balance		
8	(504) Rent from locomotives		
9	(505) Rent from passenger-train cars		
10	(506) Rent from floating equipment		
11	(507) Rent from work equipment		384
12	(508) Joint facility rent income		642.649
13	Total rent income		
	(536) Hire of freight cars and highway revenue equipment—Debit balance		
14	(536) Hire of freight cars and highway revenue equipment—Debit balance		7.685
15	(537) Rent for passenger-train cars		
16 17	(538) Rent for floating equipment		
18	(539) Rent for moting equipment		
19	(541) Joint wility rents		75,640
20	Total rents payable		83,325
21	Net rents (line 13 less line 20)		559,324
22	Net railway operating income (lines 6,21)		299,763
	OTHER INCOME		
23	(502) Revenues from miscellaneous operations (p. 28)		
24	(509) Income from lease of road and equipment (p. 31)		7 7/177
25	(510) Miscellaneous rent income (p. 29)		21,14/
26	(511) Income from nonoperating property (p. 30)		24,110
27	(512) Separately operated properties-Profit		
28	(513) Dividend income (from investments under cost only)		94,632
29	(514) Interest income		<u>77,056</u>
30	(516) Incorae from sinking and other reserve funds		
31	(517) Release of premiums on funded debt		
32	(518) Contributions from other companies (p. 31)	(al)	9,685
33	(519) Miscellaneous income (p. 29)	s	*****
34	Dividend income (from investments under equity only)	1,262,710	*****
35	Undistributed earnings (losses)		1,262,710
36	Equity in earnings (losses) of affiliated companies (lines 34,35)		1,392,290
37	Total income (lines 22,37)		1.692.053
-38	Total income (lines 22,37)		
39	(534) Expenses of miscellaneous operations (p. 28)		1
40	(534) Expenses of miscellaneous operations (p. 28)		
41	(533) Taxes on miscentaneous operating property (p. 28)		30,039
42	(544) Miscellaneous tax accruals		2,119
43	(545) Separately operated properties—Loss		
	(crit) obtained about a hole to a		

	300. INCOME ACCOUNT FOR THE YEAR—Continued						
Line No.	Item (a)	Amount for current year (b)					
		S					
44	(549) Maintenance of investment organization						
45	(550) Income transferred to other companies (p. 31)						
46	(551) Miscellaneous income charges (p. 29)						
47	Total miscellaneous deductions						
48	Income available for fixed charges (lines 38, 47)	1,659,795					
	FIXED CHARGES						
49	(542) Rent for leased roads and equipment						
	(546) Interest on funded debt:						
50	(a) Fixed interest not in default						
51	(b) Interest in default						
52	(547) Interest on unfunded debt						
53	(548) Amortization of discount on funded debt						
54	Total fixed charges	1.159.201					
55	Income after fixed charges (lines 48,54)	1659 795					
	OTHER DEDUCTIONS						
-	(546) Interest on funded debt:						
56	(c) Contingent interest						
57	Ordinary income (lines 55,56)	1659795					
	EXTRAORDINARY AND PRIOR PERIOD ITEMS						
58	(570) Extraordinary items-Net Credit (Debit) (p. 9)						
59	(580) Prior period items-Net Credit (Debit)(p. 9)						
60	(590) Income taxes on extraordinary and prior period items-Debit (Credit) (p. 9)						
61	(591) Provision for deferred taxes-Extraordinary and prior period period items						
62	Total extraordinary and prior period items—Credit (Debit)						
63	Net income transferred to Retained Income-Unappropriated (lines 57,62)	1,659,795					

NOTE .- See page 9 for explanatory notes, which are an integral part of the Income Account for the Year.

300. INCOME ACCOUNT FOR THE YEAR--EXPLANATORY NOTES

accounting practice and other matters of the character commonly are to be disclosed in notes and remarks section below. disclosed in financial statements under generally accepted accounting

The space below is provided for the purpose of disclosing additional and reporting principles. Minor items which have no consequential information concerning items of income for the current year. Each effect on net income for the year need not be reported. If carrier has carrier shall give the particulars of items herein. Enter in separate notes nothing to report, insert the word "None." The explanation of items with suitable explanation, amounts included in income accounts in included in accounts 570, "Extraordinary items"; 580, "Prior period connection with any unusual and material accrual or changeover in items"; and 590 "Income taxes on extraordinary and prior period items"

10.815

- Indicate method elected by carrier, as provided in the Revenue Act of 1971, to account for the investment tax credit. 64 - Deferral-Flow-through-
- If flow-through method was elected, indicate net decrease (or increase) in tax accrual because of investment tax credit \$__10,815 65
- If deferral method was elected, indicate amount of investment tax credit utilized as a reduction of tax liability for 66 current year _
- Deduct amount of current year's investment tax credit applied to reduction of tax liability but deferred for account-67 ing purposes.
- Balance of current year's investment tax credit used to reduce current year's tax accrual ____ 68
- Add amount of prior year's deferred investment tax credits being amortized and used to reduce current year's tax 69 accrual 10,815
- Total decrease in current year's tax accrual resulting from use of investment tax credits-70
- In accordance with Docket No. 34178 (Sub-No. 2), show below the effect of deferred taxes on prior years net income as 71 reported in annual reports to the Commission. Debit amounts in column (b) and (d), and credit amounts in column (c) should be indicated by parentheses.

Year (a)	Net income as reported (b)	Provision for deferred taxes (c)	Adjusted net income (d)
1973	\$ 261,746.00	^s 61,473.00	\$ 200,273.00
1973 1972 1971	212,282.00 123,656.00	46,907 00 (3,095.00)	165,375.00 126,751.00

NOTES AND REMARKS

305. RETAINED INCOME-UNAPPROPRIATED

1. Show hereunder the items of the Retained Income Accounts of the respondent for the year, classified in accordance with the Uniform System of Accounts for Railroad Companies.

2. All contra entries hereunder should be indicated in parentheses.

3. Indicate under "Remarks" the amount of assigned Federal income tax consequences, accounts 606 and 616.

4. Segregate in column (c) all amounts applicable to the equity in undistributed earnings (losses) of affiliated companies based on the equity method of accounting.

5. Line 2 (line 6 if debit balance), column (c), should agree with line 36, column (b), schedule 300. The total of columns (b) and (c), lines 2 and 6, should agree with line 63, column (b), schedule 300.

6. Include in column (b) only amounts applicable to Retained Income exclusive of any amounts included in column (c).

Line No.		Item (a)	Amount (b)	Amount (c)
1		Unappropriated retained income (b) and equity in undistributed earn- ings (losses) of affiliated companies (c) at beginning of year*	s 4,643,565	\$ 1,090,144
		CREDITS		
2	(602)	Credit balance transferred from income	397,084	1.262.710
3	(606)	Other credits to retained incomet		, ,
4		Appropriations released		178-566
5		Total	397,08	2172 566
		DEBITS		1,262,710
6		Debit balance transferred from income	150,673	
7	(616)	Other debits to retained income - Deferred Tax	1)0,0151	
8	20030033073310841083	Appropriations for sinking and other reserve funds		
9 10		Appropriations for other purposes Dividends		
10	(023)	Total	150,673	
12		Net increase (decrease) during year*	246 411	-172 Shota-
13		Unappropriated retained income (b) and equity in undistributed earn- ings (losses) of affiliated companies (c) at end of year*	4,889,976	1,262,710
14		Balance from line 13 (c)*	1,262,710	XXXXXX
15		Total unappropriated retained income and equity in undistributed earn- ings (losses) of affiliated companies at end of year*	6,152,686	xxxxxx
	Rema	rks		-
16		nt of assigned Federal income tax consequences:	NONE	xxxxxx
17		Int 616 Deferred Federal Income Tax	150,673	XXXXXX

631550 Sch. 200, line 92 V delete and change line 93 tr. 6, 152, 686 Jage 10, sech, 305 Line 1, col. 2 deleter firez, col. 1+ 2 charger Aire 4, col. 2 deleter 11 5, G. 2. 1+ 2 change 117, colil ciange/ Live 12, col. 2 1/ n not put the

350. RAILWAY TAX ACCRUALS

1. In Sections A and B show the particulars called for with respect to net accruals of taxes on railroad property and U.S. Government taxes charged to account 532, "Railway tax accruals" of the respondent's Income account for the year.

2. In Section C show an analysis and distribution of Federal income taxes.

	A. Other than U.S. Government	Taxes	B. U.S. Government Taxe	:S	
ne o.	Name of State (a)	Amount (b)	Kind of tax (a)	Amount (b)	Line No.
-+	Missouri	^{\$} 99,913.50	Income taxes:	\$	
	Illinois	10,719.72	Normal tax and XXXX Deferred	342,810,70	12
-	City of St. Louis	2,400.00	Old-age retirement	347,448.55	13 14 15
-	Various-Mileage Tax W/H	106.85	Unemployment insurance All other United States Taxes Total-U.S. Government taxes	1,902.60	16
-	Total-Other than U.S. Government Taxes	113,140.07	Grand Total—Railway Tax Accruals (account 532)	836,494.33	18

C. Analysis of Federal Income Taxes

1. In column (a) are listed the particulars which most often cause a differential between taxable income and pretax accounting income. Other particulars which cause such a differential should be listed under the caption "Other", including State and other taxes deferred if computed separately. Minor items each less than \$100,000 may be combined in a single entry under "Other".

2. Indicate in column (b) the beginning of the year total of accounts 714, 744, 762 and 786 applicable to each particular item in column (a)

3. Indicate in column (c) the net change in accounts 714, 744, 762 and 786 for the net tax effect of timing differences originating and reversing in the current accounting period.


4. Indicate in column (d) any adjustments, as appropriate, including adjustments to eliminate or reinstate deferred tax effects (credits or debits) due to applying or recognizing a loss carry-forward or a loss carry-back.

5. The total of line 28 in columns (c) and (d) should agree with the total of the contra charges (credits) to account 533, provision for deferred taxes, and account 591, provision for deferred taxes—extraordinary and prior period items, for the current year.

6. Indicate in column (e) the cumulative total of columns (b), (c), and (d). The total of column (e) must agree with the total of accounts 714, 744, 762 and 786.

Line No.	Particulars (a)	Beginning of Year Balance (b)	Net Credits (Charges) for Current Year (c)	Adjustments (d)	End of Year Balance (e)
19	Accelerated depreciation, Sec. 167 I.R.C.: Guideline lives pursuant to Rev. Proc. 62-21	150,673.33	52,281.00		202,954.33
20	Accelerated amortization of facilities Sec. 168 I.R.C.				
21	Accelerated amortization of rolling stock, Sec. 184 I.R.C.				
22	Amortization of rights of way, Sec. 185 I.R.C.				
23	Other (Specify)				
24					
25					
26					
27	Investment tax credit	150 (52 22	F0 001 00		000 051 00
28	TOTALS	150,673.33	52,281.00		202,954.33

Notes and Remarks



679. FUNDED DEBT UNMATURED

obligations and other debt due within one year" (excluding equipment obligations), and of this report, securities are considered to be actually issued when sold to a bona fide 765, "Funded debt unmatured," at close of the year. Funded debt, as here used, purchaser for a valuable consideration, and such purchaser holds free from control by comprises all obligations maturing later than one year after date of issue in accordance the respondent. All securities actually issued and not reacquired by or for the respondent with the instructions in the Uniform System of Accounts for Railroad Companies. Show are considered to be actually outstanding. It should be noted that section 20a of the

Give particulars of the various issues of securities in accounts Nos. 764, "Equipment each issue separately, and make all necessary explanations in footnotes. For the purposes Interstate Commerce Act makes it unlawful for a carrier to issue or assume any securities, unless and until. and then only to the extent that, the Commission by order authorizes such issue or assumption. Entries in columns (k) and (l) should include interest accrued on funded debt reacquired, matured during the year, even though no portion of the issue is outstanding at the close of the par.

				Interest	provisions		Nominally issued		Required and		Interest during year	
Line No.	Name and character of obligation	Nominal date of issue	Date of maturity	Rate percent per annum	Dates due	Total amount nominally and actually issued	and held by for respondent (Identify pledged securities by symbol "P")	Total amount actually issued	held by or for respondent (Identify pledged securities by symbol "P")	Actually outstanding at close of year	Accrued	Actually paid
	(a)	(b)	(c)	(d)	(e)	(f)	(g)	(h)	(i)	(j)	(k)	(1)
						\$	\$	5	\$	\$	\$	5
1		1		1		N C	NE					
2											1	
3 4					Total							
5	Funded debt canceled: Nominally issued, \$ -						Actu	ally issued, \$				
6	Purpose for which issue was authorized +											

690. CAPITAL STOCK Give the particulars called for concerning the several classes and issues of capital stocks of the respondent outstanding at the close issue or assume any securities, unless and until, and then only to the extent that, the Commission by order authorizes such issue or of the year, and make all necessary explanations in footnotes. For definition of securities actually issued and actually outstanding see assumption. instructions for schedule 670. It should be noted that section 20a of the Interstate Commerce Act makes it unlawful for a carrier to

Par value of par value or shares of nonpar stock Nominally issued Reacquired and and held by for Total amount held by or for respondent (Identify actually issued Authenticated Class of stock Date issue Par value Authorized[†] respondent (Ident Line per share pledged securities pledged securitie was No. authorized by symbol "P") by symbol "P") (f) (a) 25,000 25,900 (h) 25,000 4-12-1887 100 Common 75,000 75,000 75,000 \$ 4-25-1905 100 1 150,000 150,000 1-06-190 100 150,000 2 4-30-1912 100 750,000 750,000 750,000 3 100 500,000 4-1-1915 500,000 500,000 4 None Par value of par value or book value of nonpar stock canceled: Nominally issued, \$ 5 6

None Purpose for which issue was authorized[†]

The total number of stockholders at the close of the year was 8

695. RECEIVERS' AND TRUSTEES' SECURITIES

Give particulars of evidences of indebtness issued and payment of equipinent obligations assumed by receivers and trustees under orders of a court as provided for in account No. 767, "Receivers and actually outstanding, see instructions for schedule 670.

Line	Name and character of obligation	Nominal date of	Date of	Rate Percent	provisions Dates due	Total par value authorized †	Total par value held by or for respondent at close of year		
No.		issue	maturity	per	Dates due	authorized +	Nominally issued	Nominally outstandin	Ig
	(a)	(b)	(c)	annum (d)	(e)	(f)	(g)	(h)	,
						\$	\$	\$	\$
2					NON	5			
3				<u>т</u>	otal				-

authority has such control, state the purpose and amounts as a

R-



Initials

MRS

Year 19

Actually outstanding at close of year								
Par value		thout Par Value						
of par-value stock	Number .	Book value						
25,000	(j)	(k)						
s 75,000		5						
150,000								
750,000								
500,000								
ctually issued, \$	152,000							
	348,000							
17 -	1 1.000							
Total par value	es." For definition of	f securities actually iss						
Fotal par value ually outstanding	es." For definition of							
Total par value ually outstanding	es." For definition of Interest	during year						
Total par value ually outstanding at close of year	ies." For definition of Interest Accrued	during year Actually paid						
Total par value ually outstanding at close of year	ies." For definition of Interest Accrued	during year Actually paid (k)						
Total par value tually outstanding at close of year	ies." For definition of Interest Accrued	during year Actually paid (k)						
Total par value tually outstanding at close of year	ies." For definition of Interest Accrued	during year Actually paid (k)						

Road Initials	Year 19
	Annual Report I

701. ROAD AND EQUIPMENT PROPERTY

1. Give particulars of changes during the year in accounts 731. "Road and equipment explained. All changes made during the year should be analyzed by primary accounts. property," and 732, "Improvements on leased property," classified in accordance with the Uniform System of Accounts for Railroad Companies.

2. Gross charges during the year should include disbursements made for the specific purpose of purchasing, constructing, and equipping new lines, extensions of old lines, and for additions and betterments. Both the debit and credit involved in each transfer, adjustment, or clearance, between road and equipment accounts, should be included in columns (c) and (d), as may be appropriate, depending on the nature of the item. Adjustments in excess of \$100,000 should be

Line No.	Account	Balance at beginning of	Gross charges during year	Credits for property retired	Balance at close of
	(a)	year (b)	(c)	during year (d)	year (e)
		s	5	s	\$
1	(1) Engineering	35,068			35,068
z	(2) Land for transportation purposes	558,849			558,849
3	(2 1/2) Other right-of-way expenditures				
4	(3) Grading	1.57,658		1,369	156,289
5	(5) Tunnels and subways				
6	(6) Bridges, trestles, and culverts	125,467			125,46
7	(7) Elevated structures				
8	(8) Ties	134,008		1,296	132,712
9	(9) Rails	197,247		1,669	195,578
0	(10) Other track material	177,762		2,492	175,270
1	(11) Ballast	81,787		1,116	80,67
2	(12) Track laying and surfacing	312,361		2,869	309,492
3	(13) Fences, snowsheds, and signs	1,895 277,899		- 0(1	1,89
4	(16) Station and office buildings	277,899	32,538	5,864	304,57
5	(17) Roadway buildings				38,608
6	(18) Water stations				
7	(19) Fuel stations	4,240	9,932		14,172
8	(20) Shops and enginehouses	179,787	7,632	1,596	185,82
9	(21) Grain elevators				
0	(22) Storage warehouses				
1	(23) Wharves and docks				
2	(24) Coal and ore wharves				
3	(25) TOFC/COFC terminals	10 551	6 000	766	17,98
4	(26) Communication systems	12,551	6,202	100	39,519
5	(27) Signals and interlockers				37,72
6	(29) Power plants	ozli			071
7	(31) Power-transmission systems	974			971
8	(35) Miscellaneous structures	5,831			5,83
	(37) Roadway machines	9,677	505		10,182
222	(38) Roadway small tools	767	1. 902	0077	A STREET OF A CONTRACTOR OF A STREET AT A STREE
	(39) Public improvements—Construction	52,351	4,893	871	56,373
	(43) Other expenditures—Road				-1. (1.r
	(44) Shop machinery	54,647			2,092
	(45) Power-plant machinery	2,092			2,090
5	Other (specify and explain)	2,461,045	61,702	19,908	2,502,839
6	Total Expenditures for Road	850,694	40,355	-/3/00	891,049
	(52) Locomotives	929.403		13,970	915.43
1929	(53) Freight-train cars	767, 70 }			12/970.
	(54) Passenger-train cars				
12436	(55) Highway revenue equipment				
	(56) Floating equipment	1,608			1,608
1933	(57) Work equipment	45.415	4 657	6.530	43.533
	(58) Miscellaneous equipment	1.827,120	45,012	20,509	1,851.62
	Total Expenditures for Equipment		and the second	and the second secon	and Anna for the Anna and
	(76) Interest during construction				
	(70) Interest during construction				
	Total General Expenditures				
	Total				
	(80) Other elements of investment	17,927	191,917	138,954	70,890
	(90) Construction work in progress	4,306,092	298,631	170 371	4,425,352
1	Grand Total				1916/93/6

Railroad Annual Report R-2

801. PEOPRIETARY COMPANIES

respondent without any accounting to the said proprietary corporation). It may also

Give particulars called for regarding each inactive proprietary corporation of the include such line when the actual title to all of the outstandingstocksor obligations rests inclusion, the facts of the relation to the respondent of the corporation holding the respondent (i.e., one all of whose outstanding stocks or obligations are held by or for the in a corporation controlled by or controlling the respondent; but in the case of any such securities should be fully set forth in a footnote.

	Name of proprietary company	N	ILEAGE OWNER	D BY PROPRIET	Investment in trans				
Line No.		Road	Second and additional main tracks	Passing tracks, crossovers, and turnouts	Way switching tracks	tracks	Investment in trans- portation property (accounts Nos. 731 and 732)	Capital stock (account No. 791)	Uni debt (
	(a)	(b)	(c)	(d)	(e)	(f)	(g)	. (h)	
							S	\$	\$
					NON	R			
			and the second second		N 0 N				
· 1					The second second				
4 +									
5					1	1			1

901. AMOUNTS FAYABLE TO AFFILIATED COMPANIES

companies." in the Uniform System of Accounts for Railroad Companies. If any such negotiable debt retired during the year, even though no portion of the issue remained

Give full particulars of the amounts payable by the respondent to affiliated companies, debt is evidenced by notes, each note should be separately shown in column (a). Entries outstanding at the close of the year. Show, also, in a footnote, particulars of interest as defined in connection with account No. 769, "Amounts payable to affiliated in columns (e) and (f) should include interest accruals and interest payments on non- charged to cost of property.

Line No.	Name of creditor company	Rate of interest	Balance at beginning of year	Ва
	(a)	(b)	(c)	
		%	S	\$
1 2	NONE			
3				
1				
5		Total —		

902. EQUIPMENT COVERED BY EQUIPMENT OBLIGATIONS

within one year." and 766, "Equipment obligations," at the close of the year. In column together with other details of identification. In column (c) show current rate of interest,

Give the particulars called for regarding the equipment obligations included in the (a) show the name by which the equipment obligation is designated and in column (b) in column (d) show the contract price at which the equipment is acquired, and in column balance outstanding in accounts Nos. 764, "Equipment obligations and other debt due show the classes of equipment and the number of units covered by the obligation (e) the amount of cash price upon acceptance of the equipment.

Line No.	Designation of equipment obligation (a)	Description of equipment covered (b)	Current rate of interest (c)	Contract price of equip- ment acquired (d)	Cash paid on accept- ance of equipment (e)	Actually outstanding at close of year (f)	Interest accured during ycar (g)	Interest paid during year (h)
1			%	\$	\$	\$	\$	\$
2 3			NONE					
4 5								
6 7								-
8								_
10								
								<u> </u>

matured funded (account No. 765) (i)	Debt in default (account No. 768) (j)	Amounts payable to affiliated companies (account No. 769) (k
	\$	5

lance at close of year (d)	Interest accrued during year (c)	Interest paid during year (f)
	\$ \$	

GENERAL INSTRUCTIONS CONCERNING RETURNS IN SCHEDULES 1001 AND 1002

1. Schedules 1001 and 1002 should give particulars of stocks, bonds, other secured obligations, unsecured notes, and investment advances of other corporations held by respondent at the close of the year specifically as investments, including obligations of the United States, of a State or local government, or of an individual, so held, in accounts Nos. 715, "Sinking funds"; 716, "Capital and other reserve funds"; 721, "Investments in affiliated companies"; 722, "Other investments"; and 717, "Insurance and other funds"; investments made, disposed of, or written down during the year; and dividends and interest credited to income. Securities of affiliated companies are reportable in schedule No. 1002, however, investments included in account Nos. 715, 716 and 717 held by trustees in lieu of cash deposits required under the governing instrument are to be excluded from this schedule. If any advances reported are pledged, give particulars in a footnote. For definition of affiliated companies, see the rules governing account No. 721, "Investments in affiliated companies," in the Uniform System of Accounts for Railroad Companies.

2. These investments should be subdivided to show the book value pledged, unpledged, and held in fund accounts. Under "pledged" include the book value of securities recorded in accounts Nos. 721, "Investments in affiliated companies," and 722, "Other investments," which are deposited with some pledgee or other trustee, or held subject to the lien of a chattel mortgage, or subject to any other restriction or condition which makes them unavailable for general corporate purposes. "Unpledged" should include all securities held by or for the respondent free from any lien or restriction, recorded in the accounts mentioned above. Under "In sinking, insurance, and other funds" include the book value of securities recorded in accounts Nos. 715, "Sinking funds"; 716, "Capital and other reserve funds"; and 717, "Insurance and other funds."

3. List the investments in the following order and show a total for each group and each class of investments by accounts in numerical order:

(A) Stocks:

- (1) Carriers-active.
- (2) Carriers-inactive.
- (3) Noncarriers—active.
- (4) Noncarriers-inactive.

(B) Bonds (including U. S. Government Bonds):

- (C) Other secured obligations:
- (D) Unsecured notes:(E) Investment advances:

4. The subclassification of classes (B), (C), (D), and (E) should be the same as that provided for class (A).

5. By carriers, as the term is here used, is meant companies owning or operating railroads, facilities auxiliary thereto such as bridges, ferries, union depots, and other terminal facilities, sleeping cars, parlor cars, dining cars, freight cars, stockyards, express service and facilities, electric railway highway motor vehicles, steamboats and other marine transportation equipment, pipe lines (other than those for transportation of water), and other instrumentalities devoted to the transportation of persons or property for hire. Telegraph and telephone companies are not meant to be included.

6. Noncarrier companies should, for the purposes of these schedules, include telephone companies, telegraph companies, mining companies, manufacturing companies, hotel companies, etc. Purely "holding companies" are to be classed as noncarrier companies, even though the securities held by such companies are largely or entirely those issued or assumed by carriers.

7. By an active corporation is meant one which maintains an organization for operating property or administering its financial affairs. An inactive corporation is one which has been practically absorbed in a controlling corporation, and which neither operates property nor administers its financial affairs; if it maintains an organization it does so only for the purpose of complying with legal requirements and maintaining title to property or franchises.

8. In case any adjustments in book values thereof have been made during the year, a detailed statement thereof should be given on page 38 of this form.

9. Classify the securities according to the classification given above, showing the subclass by means of letters and figures in columns (a) and (b). Indicate by means of an arbitrary mark in column (c) the obligation in support of which any security is pledged, mortgaged, or otherwise encumbered, giving names and other important particulars of such obligations in footnotes.

10. Entries in column (c) should show date of maturity of bonds and other evidences of indebtedness. Obligations of the same designation which mature serially may be reported as "Serially 19 _____ to 19. ____"

11. If the cost of any investment made during the year differs from the book value reported, explain the matter in a footnote. By "cost" is meant the consideration given minus accrued interest or dividends included therein.

12. These schedules should not include any securities issued or assumed by respondent.

Year 19 74

					Investments at close of year Book value of amount held at close of year		
Line No.	Ac- count	DES CONSTRUCTS	Name of issuing company and description of security held, also lien reference, if any	Extent of			
	No. (a)	(b)	(c)	(d)	Pledged (e)	Unpledged (f)	
1 2	721	AB	Manufacturers Cartage Company	100 %	NONE	125,000	
	721		MRS Redevelopment Corporation	100	11	30,000	
	721		MRS Redevelopment Corporation	100	11	306,000	
3	721		Manufacturers Transport Company	100	11	100,000	
4	721		MRS Transport Company	100	11	75,000	
5	721		MRS Transport Company	100	11	35,250	
6	721		Columbus Cartage, Inc.	100	18	125,000	
7	721		Merrimack Transport, Inc.	100	11	125,000	
8	721		Williamsburg Transport, Inc.	100	11	125,000	
9 10	721		Williamsburg Transport, Inc.	100	11	230,000	

1002. OTHER INVESTMENTS (See page 15 for Instructions)

				Investments a	t close of year	
ie).	Ac- count No.	Class No.	Name of issuing company or government and description of security	Book value of amount held at close of year		
	(a)	(b)	(c)	Pledged (d)	Unpledged (e)	
	722	B3	Sunset Country Club - 30 Year			
2			Construction Band	NONE	NONE	
State of the second						
The second second						
					and the second se	

Road Initials MRS Year 19 74

5

Investments	at close of year		Investments disp	osed of or written	Divi	idends or interest	
Book value of amo	unt held at close of year	Beach as has a f		uring year		during year	
In sinking, in- surance, and other funds (g)	Total book value (h)	Book value of investments made during year (i)	Book value* (j)	Selling price (k)	Rate (1)	Amount credited to income (m)	L
NONE	\$ 125,000	^{\$} NONE	^{\$} NONE	\$ NONE	NONE %	\$ NONE	-
11	30.000	11	11	11	11	11	
11	306.000	11	11	11	11	11	
11	1.00.000	11	11	11	11	11	
11	75,000	11	11	11	11	II	
11	35,250	11	11	11	11	11	
11	125,000	II	11	11	11	11	
11	125,000	11	11	11	11	1	-
11	125,000	11	11	11	11	11	-
11	230,000	230,000	11	11	11	11	

1002. OTHER INVESTMENTS—Concluded

Investments at	close of year		Investments dispo	used of or written	D	ividends or interest	
Book value of amount	held at close of year	Book value of		ring year		during year	
In sinking, in- surance, and other funds (f)	Total book value (g)	investments made during year (h)	Book value*	Setting price (j)	Rate (k)	Amount credited to income (1)	Line No.
\$ NONE	^{\$} NONE	\$ NONE	^{\$} 1,850	^{\$} 1,850*	1 %	\$ 9.29	1 2 3
							- 7 - 8 - 9 - 10 - 11

*Identify all entries in this column which represent a reduction in the book value of securities by symbol and give full explanation in a footnote in each case.

*Bond turned in at cost in June, 1974.

1003. INVESTMENTS IN COMMON STOCKS OF AFFILIATED COMPANIES

Undistributed Earnings From Certain Investments in Affiliated Companies

1. Report below the details of all investments in common stocks included in Account 721, Investments in Affiliated Companies, which qualify for the equity method under instruction 6-2, in the Uniform System of Accounts for Railroad Companies.


the equity method of accounting in accordance with instruction 6-2 (t)(11) of the Uniform System of 2. Enter in column (c) the amount necessary to retroactively adjust those investments qualifying for Accounts for Railroad Companies.

3. Enter in column (d) the share of undistributed earnings (i.e., less dividends) or losses. 4. Enter in column (e) the amortization for the year of the excess of cost over equity in net assets

(equity over cost) at date of acquisition. See instruction 6-2 (b)(4).

5. The total of column (g) must agree with column (b), line 21, schedule 200. 6. For definitions of "carrier" and "noncarrier," see general instructions 5 and 6 on page 15.

Line No.	Name of issuing company and descrip- tion of security held	Balance at beginning of year	Adjustment for invest- ments qualifying for equity method	Equity in undistributed earnings (losses) during year	Amortization during year	Adjustment for invest- ments disposed of or written down during	Balance at close of year	
	(a)	(q)	(c)	(p)	(c)	year (f)	(g)	
	Carriers: (List specifics for each company)	S	69	\$	\$	59	S	
- 2	Manufacturers Cartage Corpany	806,022.02	NONE	68.278.94	NONE	NONE	874.300.96	
	Manufacturers Transport Company	42,415.82	8	22.370.12	=	=	64.785.94	
4	MRS Transport Company	8.267.54	8	(12.218.01)	E		(3.950.47)	
2	Merrimack Transport. Inc.	94,666.26	=	32,508.43	E	=	127.174.69	
9	Columbus Cartagé. Inc.	27.855.37	II	27.237.84	=	8	55.093.21	
7	MRS Redevelopment Corporation	107.483.34	H	18.687.79	н		126.171.13	
80	Williamsburg Transport, Inc.	3,433.72		15,700.84	=	11	19,134.56	Road
6 9								i Ini
2 =								itials
12								
13								MRS
15								3
16		TA 1111 ADA 1	-	THO LLE OF		:		Y.
18	Total	10.11.00000		CK.COC 12)1	=		T, 202, /10.02	eai
20	Noncarriers: (Show totals only for each column) Total (lines 18 and 19)	70.441.060.L		172,565.95			1,262,710.02	19 7
								4



1201. SECURITIES, ADVANCES, AND OTHER INTANGIBLES OWNED OR CONTROLLED THROUGH NONREPORTING CARRIER AND NONCARRIER SUBSIDIARIES

1. Give particulars of investments represented by securities and advances (including or controlled by respondent through any subsidiary which does not report to the Commission those owned or controlled by any other organization or individual whose action respondent is under the provisions of Part 1 of the Interstate Commerce Act, without regard to any question enabled to determine. of whether the company issuing the securities, or the obligor, is controlled by the subsidiary.

2. This schedule should include all securities, open account advances, and other intangible securities issued or assumed by respondent), and of other intangible property, indirectly owned or controlled by nonreporting companies shown in schedule 1001, as well as

3. Investments in U. S. Treasury obligations may be combined in a single item.

		Name of issuing company and security or other intangible thing in which investment is made (list on same line in second	Total book value of investments at close	Book value of in- vestments made		sposed of or written during year
Line No.	Class No.	section and in same order as in first section	of the year (c)	during the year (d)	Book value (e)	Selling price (f)
	(a) A3	(b) Manufacturers Cartage Company	^{\$} 125,000	\$ None	^{\$} None	^{\$} None
1	A3	MRS Redevelopment Corporation	30,000	19		11
2	E3	MRS Redevelopment Corporation	306,000	11		11
3	A3	Manufacturers Transport Company		11	11	11
4	and the second second second	MRS Transport Company	75,000	19	11	11
5	A3	MRS Transport Company	35,250 125,000	11	11	11
6	E3	Columbus Cartage, Inc.	125,000	11	Ħ	n
7	A3	Merrimack Transport, Inc.	125,000	Ħ	11	H
8	A3	Williamsburg Transport, Inc.	125,000	11	11	11
9	A3	Williamsburg Transport, Inc.	None	230,00	11	11
10	E3	Williamsburg Transport, Inc.	1/0110			
11	-		+			
12						
13	L					
14			-			
15						
16						
17						
18						
19						
20						
21						
22						
23						
24						
	<u>_</u>	s ubridiarias in as	prection with things owned	d or controlled through then	<u>_</u>	
Line No.		Names of subsidiaries in ec	(g)			/
	+					
2		NONE				
3						
4				No. of Concession, Name		
5						
6						
7						
8						
9						
10	-					
11						
12						
13					4	
14					No.	
15	1-					
16	-					
17	-					
18	-					
19						
20						
21	-					
					Railroad	Annual Report R-2

1302. DEPRECIATION BASE AND RATES-ROAD AND EQUIPMENT OWNED AND USED AND LEASED FROM OTHERS

1. Show in columns (b) and (c), for each primary account, the depreciation base used in computing the depreciation charges for the month of January and in columns (c) and (f) show the depreciation base used in computing the depreciation charges for the month of December, in columns (d) and (g) show the composite rates used in computing the depreciation charges for the month of December, and on times 29 and 37 of these columns show the composite percentage for all road and equipment accounts, respectively, ascertained by applying the primary account composite rates to the depreciation base used in computing the charges for December and dividing the total so computed by the total depreciation base for the same month. The depreciation base should not include the cost of equipment, used but not owned, when the rents therefor are included in the rent for equipment accounts Nos. 536 to 540, inclusive. It should include the cost of equipment accounts Nos. 503 to 507, inclusive. The composite rates used should be those prescribed or otherwise authorized by the Commission, except that where the use of component rates has been authorized, the composite rates to be shown for the respective

74

MRS

primary accounts should be recomputed from the December charges developed by the use of the authorized rates. If any changes in rates were effective during the year, give full particulars in a footnote.

2. All leased properties may be combined and one composite rate computed for each primary account, or a separate schedule may be included for each such property.

3. Show in columns (e), (f), and (g), data applicable to property, used but not owned, when the rent therefor is included in account No. 542. Report data applicable to improvements to such

property, the cost of which is included in account 732, in columns (b), (c) and (d), 4. If the depreciation base for accounts 1, 2 1/2, 3, 5, and 39 includes nondepreciable property, a statement to that effect should be made in a footnote.

5. If depreciation accruals have been discontinued for any account, the depreciation base should be reported nevertheless in support of depreciation reserves. Authority for the discontinuance of accruals should be shown in a footnote indicating the account(s) affected.

(a) ROAD) Engineering 2 1/2) Other right-of-way expenditures b) Grading c) Tunnels and subways b) Bridges, trestles, and culverts c) Elevated structures b) Fences, snowsheds, and signs	Depreciat At beginning of year (b) \$ 35,068 157,659	At close of year (c) \$ 35,068	posit (per (al com- te rate rcent) (d) (7) (15)	Deprecial At beginning of year (e) \$	1	Annual com- posite rate (percent) (g)
ROAD) Engineering 2 1/2) Other right-of-way expenditures	(b) \$ <u>35,06</u> 8	(c) \$ 35,068	(per (rcent) (d)	(e)	(f)	(percent) (g)
) Engineering	35,068	35,068	1		\$	\$	9
) Engineering			1	1.5			
 2 1/2) Other right-of-way expenditures			<u> </u>	117			
 Grading	157,659	756 000					
 i) Tunnels and subways i) Bridges, trestles, and culverts ii) Elevated structures 	15/,059			120			
 Bridges, trestles, and culverts Elevated structures 		156,290		32			
) Elevated structures	105 1.67	205 1657		10			
	125,467	125,467		10			
) Fences snowsheds and signs	1 905	7 905		tan			7
	1,895 277.899	304,574	- 4	00			
) Station and office buildings	38,608	The second se		50			
) Roadway buildings			_	120			
) Water stations	4.240	14,172	2	00			
				132			
	12,551	17,987	10	00			
) Signals and interlockers (Note 1)	39,519	39,519	-	-			
	974	974	2	25			
	5,831	5.831	-	-			
	9,676	10,182	9	50			
) Public improvements Non-	52,352		3	90			line and the
) Shop machinery (Note 1)				-			
) Power-plant machiner (Note 1)	2,092	2,092		-			
other road accounts							
nortization (other than defense projects)					- NO 12		10.15
Total road	998,265	992,003	1	71	IVUNE	NONE	NONE
EQUIPMENT	950 (0)	007 010	_				
	whether the second s	inductional Concerning and Annual A					
	929,403	915,433	4	04			
(Note 2)	1,608	1 608		-			
			0	22			
	and a state to be a state of the state of th			64			
			CONTRACTOR OF A DESCRIPTION OF A DESCRIP	A PROPERTY AND INCOME.	Nono	Nono	None
Grand Total	E,022,000		A	<u>~</u>	ACTIC	NOILE	MOILE
	 Shops and enginehouses	Shops and enginehouses 179,787 Grain elevators Storage warehouses Storage warehouses Orain elevators Wharves and docks Orain and ore wharves Coal and ore wharves 12,551 TOFC/COFC terminals 12,551 Signals and interlockers Note 1) Power plants 974 Power plants 974 Niscellaneous structure(Note 2) 5,831 Roadway machines (Note 1) 9,676 Public improvements 900% of the former of the form	Shops and enginehouses 179,787 185,823 Grain elevators Storage warehouses Storage warehouses Wharves and docks Storage warehouses Storage warehouses Coal and ore wharves Storage warehouses Storage warehouses Coal and ore wharves Storage warehouses Storage warehouses O Coal and ore wharves Storage warehouses Storage warehouses O Coal and ore wharves 12,551 17,987 O Coal and ore wharves 12,551 17,987 O Communication systems 12,551 17,987 O Communication systems 12,551 17,987 Signa:s and interlockers Note 1 39,519 39,519 Power plants 974 974 Miscellaneous structure (Note 1) 9,676 10,182 Public improvements Worker Coon 52,352 56,374 Shop machinery (Note 1) 54,647 54,647 Shop machinery (Note 1) 2,092 2,092 other road accounts 998,265 992,003 Total road 998,265 992,003 EQUIPMENT 850,694 891,049 <td< td=""><td>Shops and enginehouses 179,787 185,823 1 Grain elevators </td><td>Shops and enginehouses $179,787$ $185,823$ 140 Grain elevators </td><td>Shops and enginehouses 179,787 185,823 140 Grain elevators 185,823 140 Storage warehouses 185,823 140 Storage warehouses 185,823 140 Wharves and docks 185,823 140 Coal and ore wharves 179,787 185,823 140 Coal and ore wharves 185,823 186,823 Coal and ore wharves 185,823 186,823 Coal and ore wharves 19,676 10,000 Signa:s and interlockers(Note 1) 39,519 - Power plants 974 974 2 Power plants 19,676 10,182 950 Public improvement (Note 1) 2,352 56,374 3 90 Shop machinery (Note 1) 2,092 - - - - Power-plant machiner(Note 1) 2,092 - - -<!--</td--><td>Shops and enginehouses 179,787 185,823 140 Grain elevators </td></td></td<>	Shops and enginehouses 179,787 185,823 1 Grain elevators	Shops and enginehouses $179,787$ $185,823$ 140 Grain elevators	Shops and enginehouses 179,787 185,823 140 Grain elevators 185,823 140 Storage warehouses 185,823 140 Storage warehouses 185,823 140 Wharves and docks 185,823 140 Coal and ore wharves 179,787 185,823 140 Coal and ore wharves 185,823 186,823 Coal and ore wharves 185,823 186,823 Coal and ore wharves 19,676 10,000 Signa:s and interlockers(Note 1) 39,519 - Power plants 974 974 2 Power plants 19,676 10,182 950 Public improvement (Note 1) 2,352 56,374 3 90 Shop machinery (Note 1) 2,092 - - - - Power-plant machiner(Note 1) 2,092 - - - </td <td>Shops and enginehouses 179,787 185,823 140 Grain elevators </td>	Shops and enginehouses 179,787 185,823 140 Grain elevators

addition.

1303. DEPRECIATION BASE AND RATES-ROAD AND EQUIPMENT LEASED TO OTHERS

1. This schedule is to be used in cases where the related depreciation reserve is carried in the accounts of the respondent, and the rent therefrom is included in account No. 509.

2. Show in columns (b) and (c), for each primary account, the depreciation base used in computing the depreciation for the months of January and December, respectively, with respect to road and equipment owned by the respondent but leased to others, the depreciation charges for which are not includable in operating expenses of the respondent, but for which the depreciation reserve is recorded in the accounts of the respondent. If the base for road is other than the original cost or estimated original cost as found by the respondent from its Order No. 3 records and accounts, or is other than ledger value for equipment, a full explanation should be given.

3. In column (d) show the composite rates used in computing the depreciation for the month of December and on lines 28 and 36 of this column show the composite percentage for all road and equipment accounts, respectively, ascertained by applying the primary accounts composite rates to the depreciation base used in computing the depreciation for December and dividing the total so computed by the depreciation base.

4. If the depreciation base for accounts 1, 2 1/2, 3, 5, and 39 includes nondepreciable property, a statement to that effect should be made in a footnote.

5. If depreciation accruals have been discontinued for any account, the depreciation base should be reported nevertheless in support of depreciation reserves. Authority for the discontinuance of accruals should be shown in a footnote indicating the account(s) affected.

		Depreçi	ation base	Annual com- posite rate
ine Io.	Account (a)	Beginning of year (b)	Close of year (c)	(percent) (d)
		s	\$	%
	ROAD			
1	(1) Engineering			
2	(2 1/2) Other right-of-way expenditures		-	-
3	 (3) Grading			
4	(5) Tunnels and subways	NONE		
5	(6) Bridges, trestles, and culverts	NONE		
6	(7) Elevated structures		-	
7	(13) Fences, snowsheds, and signs			
8	(16) Station and office buildings			
9	(17) Roadway buildings			
0	(18) Water stations			
1	(19) Fuel stations			
2	(20) Shops and enginehouses			-
3	(21) Grain elevators			
4	(22) Storage warehouses			
15	(23) Wharves and docks			
16	(24) Coal and ore wharves			
17	(25) TOFC/COFC terminals			
18	(26) Communication systems			
19	(27) Signals and interlockers			
20	(29) Power plants			
21	(31) Power-transmission systems			
22	(35) Miscellaneous structures			
23	(37) Roadway machines			
21	(39) Public improvements—Construction			
7.5	(14) Shop machinery			
26	(45) Power-plant machinery			
27	All other road accounts			
28	Total roadEQUIPMI NT			
29	(52) Locomotives			
30	(53) Freight-train cars			
31	(54) Passenger-train cars			
32	(55) Highway revenue equipment	NONE		
33	(56) Floating equipment			
34	(57) Work equipment			
35	(58) Miscellaneous equipment			
36	Total equipment			
37	Grand total		-	

1501. DEPRECIATION RESERVE-ROAD AND EQUIPMENT OWNED AND USED

1. Give the particulars called for hereunder with respect to credits and debits to account No. 735, "Accrued depreciation-Road and Equipment," during the year relating to road and equipment owned and used. This schedule should not include any entries for depreciation of equipment, usec but not owned, when the rents therefor are included in the rent for equipment owned but not used when the rents therefor are included in the rent for equipment accounts No. 536 to 540, inclusive. It should include entries for depreciation of equipment owned but not used when the rents therefore are included in the rent for equipment accounts Nos. 503 to 507, inclusive. (See schedule 1502 for the reserve relating to road and equipment)

owned but not used by the respondent.) If any entries are made for "Other credits" or "Other debits," state the facts occasioning such entries. A debit balance in column (b) or (g) for any primary account should be shown in red or designated "Dr."

2. If there is any inconsistency between the credits to the reserve as shown in column (c) and the charges to operating expenses, a full explanation should be given.

 All credits or debits to the reserve representing amortization other than for defense projects, if a general amortization program has been authorized, should be entered on line 23.

Lin	e Account	Delegence	Credits to reserv	e during the year	Debits to reset 'e during the year		
No.		Balance at be- ginning of year (b)	Charges to op- erating expenses (c)	Other credits (d)	Retirements (e)	Other debits (f)	Balance at clos of year (g)
		s	\$	\$	\$	s	s
	ROAD	22 622	1.00				
1	(1) Engineering	11,621	437				12,058
2	(2 1/2) Other right-of-way expenditures				1		
3	(3) Grading	12,159	545		1,369		11,335
4	(5) Tunnels and subways						
5	(6) Bridges, trestles, and culveris	76,889	1,495				78,384
6	(7) Elevated structures						
7	(13) Fences, snowsheds, and signs	1,518 147,550	75				1,593
8	(16) Station and office buildings	147,550	7,002		5,125		1,593 149,427
9	(17) Roadway buildings	10,605	579				11,184
10	(18) Water stations						
11	(19) Fuel stations	1,612	257				1,869
12	(20) Shops and enginehouses	92,852	2,629		1,596		1,869 93,885
13	(21) Grain elevators						
14	(22) Storage warehouses						
15	(23) Wharves and docks						
16	(24) Coal and ore wharves						
17	(25) TOFC/COFC terminals						
18	(26) Communication systems	7,775	1,624		96		9.303
19	(27) Signals and interlockers	41,173	2				9,303 41,173
20	(29) Power plants						
21	(31) Power-transmission systems	605	22		-		627
1	(35) Miscellaneous structures_	6,405					627 6,405 11,131 45,601 58,291
13666	(37) Roadway machines	11,113	68				11.131
0.0333	(39) Public improvements-Construction	46,067	405		871		45.601
6121210	(44) Shop machinery*	58,291					58,291
	(45) Power-plant machinery*	2,353					2,353
27	All other road accounts						
28	Amortization (other than defense projects)						
29	Total road	528,588	15,138		9,057		534,669
	EQUIPMENT						1313001
30 0	(52) Locomotives	799,652	1,050				800,702
	(53) Freight-train cars	66,759	35,934	2,638	179		105,152
10.00	54) Passenger-train cars		21922				10/94/2
	55) Highway revenee equipment						
	56) Floating equipment						
	57) Work equipment	1.580					1.580
		5.878	3,953	73	4,339		5,565
7	58) Miscellaneous equipment	1,580 5,878 873,869	3,953 40,937	2,711	4,518		1,580 5,565 912,999
8	Grand total	1,402,457	56,075		13,575		447,668

*Chargeable to account 2223.

Year 19 74

1502. DEPRECIATION RESERVE-ROAD AND EQUIPMENT LEASED TO OTHERS

counts of the respondent, and the rent therefrom is included in account No. 509. 2. Give the particulars called for hereunder with respect to credits and debits to account No. 735, "Accrued depreciation-Road and Equipment," during the year relating to road and equipment leased to others, the depreciation charges for which are not includable in operating ex- red or designated "Dr."

1. This schedule is to be used in cases where the depreciation reserve is carried in the ac- penses of the respondent. (See schedule 1501 for the reserve relating to road and equipment owned and used by the respondent.)

3. If any entries are made for "Other credits" and "Other debits," state the facts occasioning such entries. A debit balance in columns (b) or (g) for any primary account should be shown in

		Balance at		eserve during year		reserve during e year	Balance at
Line No.	Account (a)	beginning of year (b)	Charges to others (c)	Other credits (d)	Retire- ments (e)	Other debits (f)	year (g)
		s	\$	\$	\$	\$	\$
	ROAD	*					
1	(1) Engineering				AT T3		
2	(2 1/2) Other right-of-way expenditures			NO	NE		
3	(3) Grading				+		
4	(5) Tunnels and subways		+				
5	(6) Bridges, trestles, and culverts						
6	(7) Elevated structures				+		
7	(13) Fences, snowsheds, and signs						
8	(16) Station and office buildings						
9	(17) Roadway buildings						
10	(18) Water stations	가지 않는 말 같은 것이 같은 것이 있는 것이 같은 것이 가지? 것이 있는 것이 가지?	+				h
11	(19) Fuel stations						
12	(20) Shops and enginehouses						
13	(21) Grain elevators						
14	(22) Storage warehouses						
15	(23) Wharves and docks						
16	(24) Coal and ore wharves						
17	(25) TOFC/COFC terminals		+				
18	(26) Communication systems						
19	(27) Signals and interlockers		+				
20	(29) Power plants						
21	(31) Power-transmission systems						
22	(35) Miscellaneous structures						
23	(37) Roadway machines						
24	(39) Public improvements-Construction			<u></u>			
25	(44) Shop machinery						
26	(45) Power-plant machinery						
27	All other road accounts						
28	Total road						
	EQUIPMENT						
29	(52) Locomotives		- Jack				
30	(53) Freight-train cars						
31	(54) Passenger-train cars			_			
32	(55) Highway revenue equipment						
33	(56) Floating equipment						
34	(57) Work equipment						
35	(58) Miscellaneous equipment						
36	Total equipment						
37	Grand total						
					L		

Year 19 74

1503. DEPRECIATION RESERVE-ROAD AND EQUIPMENT LEASED FROM OTHERS

1. Give full particulars called for hereunder with respect to credits and debits 3. Any inconsistency between the credits to the reserve as shown in column (c) to account No. 785, "Accrued depreciation-Leased property" during the year and the charges to operating expenses should be fully explained. relating to road and equipment leased from others, the deprectation charges for

4. Show in column (e) the debits to the reserve arising from retirements.

which are includable in operating expenses of the respondent. 2. Show in column (c) amounts which were charged to operating expenses, and explanation should be given to all entries in columns (d) and (f).

5. If settlement for depreciation is made currently between lessee and lessor, and no debits or credits to account No. 785 are made by the accounting company, in column (f) show payments made to the lessor in settlement thereof. A full show in column (c) the charges to operating expenses and in column (f) show payments made to the lessor in settlement thereof.

-		Balance at	Credits to Rese	erve During The Year	Debits to Reser	rve During The Year	Balance at
Line No.	e Account (a)	beginning of year (b)	Charges to operating expenses (c)	Other credits (d)	Retirements (e)	Other debits (f)	close of year
	(4)						(g)
	ROAD	\$	\$	\$	\$	\$	\$
1	(1) Engineering ————		+			+	
2	(2 1/2) Other right-of-way expenditures				+		
3	(3) Grading						+
4	(5) Tunnels and subways						
5	(6) Bridges, trestles, and culverts						
6	(7) Elevated structures						
7	(13) Fences, snowsheds, and signs	7). (77.0	1 (00				
8	(16) Station and office buldings		1,629		739		15,608
9	(17) Roadway buildings						
10	(18) Water stations						
11	(19) Fuel stations						
12	(20) Shops and enginehouses						
13	(21) Grain elevators						
14	(22) Storage warehouses						
15	(23) Wharves and docks						
16	(24) Coal and ore wharves						
17	(25) TOFC/COFC terminals						
18	(26) Communication systems						
19	(27) Signals and interlocks						
20	(29) Fower plants						
21	(31) 'ower-transmission systems						
22	(35) Miscellaneous structures						
23	(37) Roadway machines						
24	(39) Public improvements-Construction -						
25	(44) Shop machinery*						
	(45) Power-plant machinery*						
27	All other road accounts						
28	Total road	14,718	1,629		739		15,608
	EQUIPMENT						
STREET, ST	(52) Locomotives	2.052	1 268	851			1: 060
HOREZER	(53) Freight-train cars	2,052	1,368	091	2		4,269
2012/12/2012	(54) Passenger-train cars						
	(55) Highway revenue equipment						
	(56) Floating equipment						
	(57) Work equipment		1				
35	(58) Miscellaneous equipment						
36	Total Equipment				· /		
37	Grand Total	16,770	2,997	851	741	<u> </u>	19,877
APRIL OF STREET,		A REAL PROPERTY OF THE REAL PROPERTY OF	AT BEATHINGTON THE THE OWNER AND	A STARBAR PROPERTY AND A DECK OF A D	A DESCRIPTION OF A DESC	A DESCRIPTION OF THE PARTY OF T	

*Chargeable to account 2223. Detail on this schedule relates to improvements on Leased Property and all depreciation expense is accounted for by respondent.

5
Ň
Т
5
-
-
5
0
N
3
-
< €
9
-
Z
4
-
0
(T)
-
e.
2
-
0
-
4
9
-
2
0.
0
3
~
1
201
0
7
4
Ψ.
P
A O
ND A
AD A
OAD A
ROAD A
-ROAD A
-ROAD A
S-ROAD A
IS-ROAD A
TS-ROAD A
CTS-ROAD A
ECTS-ROAD A
JECTS-ROAD A
OJECTS-ROAD A
ROJECTS-ROAD A
ROJECTS-ROAD A
PROJECTS-ROAD A
PROJECTS-ROAD A
E PROJECTS-ROAD A
SE PROJECTS-ROAD A
NSE PROJECTS-ROAD A
ENSE PROJECTS-ROAD A
ENSE PROJECTS-ROAD A
FENSE PROJECTS-ROAD A
EFENSE PROJECTS-ROAD A
DEFENSE PROJECTS-ROAD A
DEFENSE PROJECTS-ROAD A
DEFENSE PROJECTS-ROAD A
F DEFENSE PROJECTS-ROAD A
OF DEFENSE PROJECTS-ROAD A
OF DEFENSE PROJECTS-ROAD A
N OF DEFENSE PROJECTS-ROAD A
IN OF DEFENSE PROJECTS-ROAD A
ON OF DEFENSE PROJECTS-ROAD A
TION OF DEFENSE PROJECTS-ROAD A
TION OF DEFENSE PROJECTS-ROAD A
ATION OF DEFENSE PROJECTS-ROAD A
CATION OF DEFENSE PROJECTS-ROAD A
IZATION OF DEFENSE PROJECTS-ROAD A
FIZATION OF DEFENSE PROJECTS-ROAD A
TIZATION OF DEFENSE PROJECTS-ROAD A
RTIZATION OF DEFENSE PROJECTS-ROAD A
DRTIZATION OF DEFENSE PROJECTS-ROAD A
10RTIZATION OF DEFENSE PROJECTS-ROAD A
MORTIZATION OF DEFENSE PROJECTS-ROAD A
AMORTIZATION OF DEFENSE PROJECTS-ROAD A
AMORTIZATION OF DEFENSE PROJECTS-ROAD A
. AMORTIZATION OF DEFENSE PROJECTS-ROAD A
15. AMORTIZATION OF DEFENSE PROJECTS-ROAD A
05. AMORTIZATION OF DEFENSE PROJECTS-ROAD A
605. AMORTIZATION OF DEFENSE PROJECTS-ROAD A
1605. AMORTIZATION OF DEFENSE PROJECTS-ROAD AND EQUIPMENT OWNED AND LEASED FROM OTHERS

1. Show in columns (b) to (c) the amount of base of road and equipment properly for which amortization reserve is provided in account No. 736, "Amortization of defense projects-Road and Equipment" of the respondent. If the Amortization base is other than the ledger value stated in the investment account, a full explanation shoul

projects-Road and Equipment." 3. The information requested for "Road" by columns (b) through (i) may be shown hy newiects amountine to \$100,000 or more. or by single entries as "Total road" in line

2. Show in columns (β to (β) the balance at the close of the year and all credits and | location, and authorization date and number. Projects amounting to less than debits during the year in reserve account No. 736, "Amortization of defense | \$100,000 should be combined in a single entry designated "Afinor items, each less 4. Any amounts included in columns (b) and (f), and in column (h) affecting operating expenses, should be fully explained. than \$100,000."

24

	louid or gren.	21. If reported	by projects, each project	21. If reported by projects, each project should be briefly described, stating kind,	escribed, stating kir	ld,			
			BASE	ш		1	RESERVE	Ē	
Linc	Description of property or account e	Debits during	Credits during	Adjustments	Balance at close	Credits during	Debits during	Adjustments	Balance at close
Ň	(B)	ycar (b)	ycar (c)	(þ)	of year (e)	year (f)	year (g)	(h)	of year (i)
		s	\$	59	S	\$	\$	S	\$9
	ROAD:			N O N	E				
- ~									
4									
5									
9		•							
7								1	
80									
6									
10									
11									
17									
11		-							
21		.							
191									
17									
8									
19									
20									
21	Total Road								
22	EQUIPMENT:			•					
23	23 (52) Locomotives			N O N					
24	24 (53) Freight-train cars			>					
25	25 (54) Passenger-train cars								
26	26 (55) Highway revenue equipment								
27	27 (56) Floating equipment								
28	28 (57) Work equipment								
29	29 (58) Miscellaneous equipment								
30	Total equipment								
11									
5									

Year 19 74

Road Initials MRS

preciat	articulars of the credits and debits during the year to ion was accrued; also the balances at the beginning on n column (f) the percentage of composite rate used to em amounting to \$50,000 or more should be stated; ite	of the year and at the	cerue clos	d depreciation-	nt of	depreciation cre	dited to	the account.	less than \$50		for wh
ine No.	Item (Kind of property and location) (a)	Balance at beginning of year (b)		Credits during year (c)		Debits during year (d)	ai	ance at close f year (e)	Rates (percent) (f)	()	
	Molasses Terminal	\$ 149,644	\$	13,970	\$		\$ 163	,614	5.00	\$279,	402
1 -											
3 -											
4 -			-								
5 -			+		1						
6 -		1 10 10 10 10 10 10 10 10 10 10 10 10 10	+								
7 -											
8 -											
9 .			_								
11			-						1		
12			-								
13	Total	1608	CA	PITAL SURPLU	JS				- transformer		
Give a mber	n analysis in the form called for below of capital supri- to which the amount stated in column (c) , (d) , or (e)	us accounts. In column was charged or credi	ted.	give a brief desc	riptio	n of the item add	ded or dee		n column (b)		ra acco
				Cont	ra			······			
Line	Item			accou		794. Pren and assess		CONTRACTOR STREET, SALAR	Paid-in rplus	796. O surpl	
No.						on capital			(d)	(e)	1
	(a)			(b)		(c)				\$ 10	
1 2 3	Balance at beginning of year Additions during the year (describe):			XXXX)	кх 					<u> 483 </u>	
4											
5											
6	Total additions during the year			XXXX	xx						
	Deducations during the year (describe):										
7											
8								ļ			
9 10	Total deductions			xxx	xxx					1.00	
	Balance at close of year				xxx					483	
	an analysis in the form called for below of account			D INCOME-AI		PRIATED					lan.
Line No.	Class of appropri		=			Credits during year (b)		Debits during y (c)	Shares the state of the second	Balanc close of (d)	f year
	(a)			\$			\$		\$		
1	Additions to property through retained income										
2	Funded debt retired through retained income						N	01	4 E		
3	Sinking fund reserves							The second			
4	Miscellaneous fund reserves										
5	Retained income-Appropriated (not specifically in	vested)									
	Other appropriations (specify):										
6 7									1		
8	A DESCRIPTION OF A DESC										
8											

Railroad Annual Report R-2

131.764

Road	Initials	MRS
reoad	initials	MRS

Year 19 74

1701.	LOANS	AND	NOTES	PAYABL	E

Give particulars of the various creditors and the character of the transactions involved in the current liability account No. 751, "Loans and notes payable." List every item in excess of \$100,000, giving the information indicated in the column headings.

For creditors whose balances were severally less than \$100,000, a single entry may be made under a caption "Minor accounts, each less than \$100,000."

Entries in columns (g) and (h) should include interest accruals and interest payments on loans and notes payable retired during the year, even though no portion of the issue remained outstanding at the close of the year.

Line No.	Name of creditor (a)	Character of liability or of transaction (b)	Date of issue (c)	Date of maturity (d)	Rate of interest (e)	Balance at close of year (f)	Interest accrued during year (g)	Interest paid during year (h)
1	•				%	\$	\$	\$
2 3				N	ONI	£		
4								
6								
8	Total							

1702. DEBT IN DEFAULT

Give particulars for amounts included in Balance Sheet Account No. 768, "Debt in default," giving particulars for each security outstanding even though the amount be less than \$100,000. Entries in columns (g) and (h) should include interest accruals and interest payments on matured funded debt retired during the year, even though no portion of the debt remained outstanding at the close of the year.

Line No.	Name of security (a)	Reason for nonpayment at maturity (b)	Date of issue (c)	Date of maturity (d)	Rate of interest (e)		Interested accrued during year (g)	Interest paid during year (h)
1 _				%		\$	\$	\$
2 - 3 -				N	O N	E		
4 - 5 -	Total							

1703. OTHER DEFERRED CHARGES

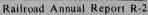
Give an analysis of the above-entitled account as of the close of the year, showing in detail each item or subaccount amounting to \$100,000 or more. Items less than \$100,000 may be combined into a single entry designated "Minor items, each less than \$100,000." In case the character of any item is not fully disclosed by the entires in the columns hereunder, make a full explanation in a footnote.

Line No.	Description and character of item or subaccount (a)	A mount at close of year (b)
1	Minor Items, each less than \$100,000.00	^{\$} 12,068
2 3		
4		
6 7		
8	Total	12,068

1704. OTHER DEFERRED CREDITS

Give an analysis of the above-entitled account as of the close of the year, showing in detail each item or subaccount amounting to \$100,000 or more. Items less than \$100,000 may be combined into a single entry designated "Minor items, each less than \$100,000." In case the character of any item is not fully disclosed by the entires in the columns hereunde, make a full explanation in a footnote.

e	Description and character of item or subaccount (a)	Amount at close of year (b)
Minor I	ems, each less than \$100,000.00	\$ 39,135
Total		39,135



Year 19 74

1902. DIVIDEND APPROPRIATIONS

1. Give particulars of each dividend declared. For par value or nonpar stock, show in column (d) the respective total par value or total number of shares on which dividend was declared and the corresponding rate percent or per share in column (b) or (c). If any such dividend was payable in anything other than cash, explain the matter fully in a footnote. 2. If any obligation of any character has been incurred for the purpose of procuring funds for the payment of any dividend or for the purpose of replenishing the treasury of the respondent after payment of any dividend, give full particulars in a footnote. If any class of stock received a return not reportable in this schedule, state the particulars of the case in a footnote. 3. The sume of the dividends stated in column (e) should equal the amount shown in Schedule No. 305.

	Name of security on which dividend was declared (a)	Rate percent (par value stock) or rate per share (nonpar stock)		Total par value of stock or total number of shares of nonpar	(account	Dates	
Line No.		Regular (b)	Extra (c)	stock on which dividiend was declared (d)	623) (e)	Declared (f)	Payable (g)
		NON	E	\$	\$		
2							
4							
6							
8							
10							
12	Total						

2001. RAILWAY OPERATING REVENUES

 State the railway operating revenues of the respondent for the year, classified in accordance with the Uniform System of Accounts for Railroad Companies. The proportion of joint traffic receipts belonging to other carriers should not be included.
 Any unusual accruals involving substantial amounts included in column (b) should be fully explained in a footnote.

Line No.	Class of railway operating revenues (a)	Amount of revenue for the year (b)	Line No.	Class of railway operating revenues (a)	Amount of revenue for for the year (b)			
4 5 6 7 8 9 10	TRANSPORTATION—RAIL LINE (101) Freight*	s 3,363,134 3,363,134	$ \begin{array}{cccccccccccccccccccccccccccccccccccc$	INCIDENTAL (131) Dining and buffet (132) Hotel and restaurant (133) Station, train, and boat privileges (133) Station, train, and boat privileges (133) Station, train, and boat privileges (135) Storage—Freight (137) Demurrage (138) Communication (139) Grain elevator (139) Grain elevator (141) Power (142) Rents of buildings and other property (141) Power (142) Rents of buildings and other property (143) Miscellaneous Total incidental operating revenue JOINT FACILITY (151) Joint facility—Cr (152) Joint facility—Dr	40,670 223,506 454,377			
-+	*Report bereunder the charges to these account		27	Total railway operating revenues	3,817,511			
28	*Report hereunder the charges to these accounts representing payments made to others as follows: 1. For terminal collection and delivery services when performed in connection with line-haul transportation of freight on the basis of freight tariff rates							
29	2. For switching services when performed in connection with line-haul transportation of freight on the basis of switching tariffs and allowances out of freight rates, including the switching of empty cars in connection with a revenue movement							
30	joint rail-motor rates): (a) Payments for transportation o (b) Payments for transportation of	S NONE						

Railroad Annual Report R-2

2002. RAILWAY OPERATING EXPENSES

1. State the railway operating expenses of the respondent for the year, classifying them in accordance with the Uniform System of Accounts for Railroad Companies.

2. Any unusual accruals involving substantial amounts included in column (b) should be fully explained in a footnote.

ine No.	Name of railway operating expense account	Amount of operating expenses	Line No.	Name of railway operating expense account	Amount of operating expense
		for the year			for the year (b)
	(a)	(b)	1	(a)	(6)
		\$			5
1	MAINTENANCE OF WAY STRUCTURES	910 11		TRANSPORTATION-RAIL LINE	50,226
	(2201) Superintendence	11,018	28	(2241) Superintendence and dispatching	17/1 275
	(2202) Roadway maintenance	211,747	29	(2242) Station service	1/4,012
	(2203) Maintaining structures	42,964 9,442	30	(2243) Yard employees	174,315 1,472,111 89,171 115,802 5,062
	(2203 ¹ / ₂) Retirements-Road	9,442	31	(2244) Yard switching fuel	09,1/1
.	(2204) Dismantling retired road property	-	32	(2245) Miscellaneous yard expenses	115,802
;	(2208) Road property-Depreciation	16,457 20,319	33	(2246) Operating joint yards and terminals-Dr	5,062
,	(2209) Other maintenance of way expenses		34	(2247) Operating joint yards and terminals-Cr	
3	(2210) Maintaining joint tracks, yards and other facilities-Dr.	20,031	35	(2248) Train employees	
,	(2211) Maintaining joint tracks, yards, and other facilities-Cr		36	(2249) Train fuel	
,	Total maintenance of way and structures	331,978	37	(2251) Other train expenses	
					6,000
	MAINTENANCE OF EQUIPMENT	28 700	38	(2252) Injuries to persons	11,594
	(2221) Superitendence	38,109	39	(2253) Loss and damage	
	(2222) Repairs to shop and power-plant machinery	2,310	40	(2254)" Other casualty expenses	75,033
	(2223) Shop and power-plant machinery-Depreciation		41	(2255) Other rail and highway transportation expenses -	121,814
	(2224) Dismantling retired shop and power-plant machinery		42	(2256) Operating joint tracks and facilities-Dr	
;]	(2225) Locomotive repairs	199,690	43	(2257) Operating joint tracks and facilities-Cr	0.202.200
,	(2226) Car and highway revenue equipment repairs	243,988	44	Total transportation-Rail line	2,121,128
,	(2227) Other equipment repairs	199,690 243,988 15,882		MISCELLANEOUS OPERATIONS	
	(2228) Dismantling retired equipment		45	(2258) Miscellaneous operations	
,	(2229) Retirements—Equipment		46	(2259) Operating joint miscellaneous facilities-Dr	
,	(2234) Equipment—Depreciation	42,196	47	(2260) Operating joint miscellaneous facilities-Cr	
		42,196		GENERAL	
	(2235) Other equipment expenses		40	(2261) Administration	76.043
	(2236) Joint maintenance of equipment expenses—Dr		48	(2262) Administration	76,043
	(2237) Joint maintenance of equipment expenses-Cr	570,386	49		102,640
	Total maintenance of equipment	210,000	50	(2264) Other general expenses	
	TRAFFIC	38,323	51	(2265) General joint facilities-Dr	
;	(2240) Traffic expenses	20,223	52	(2266) General joint facilities-Cr	178,763
;]			53	Total general expenses	3 240 578
,		<u> </u>	54	Grand Total Railway Operating Expenses	5,240,010
	Operating ratio (ratio of operating expenses to operating revenue	72.66		nt. (Two decimal places required.)	

2003. MISCELLANEOUS PHYSICAL PROPERTIES OPERATED DURING THE YEAR

Give particulars of each class of miscellaneous physical property or plant operated during the year. Group the properties under the heads of the classes of operations to which they are devoted. is that of ownership or whether the property is held under lease or other incomplete title. All peculiarities of title should be explained in a footnote. The totals of columns (b), (c), and (d) should agree with the totals of accounts Nos. 502, "Revenue from Miscellaneous operations." 534, "Expenses of miscellaneous operations." and

In column (a) give the designation used in the respondent's records and the name of the town or city and State in which the property or plant is located, stating whether the respondent's title Year. If not, differences should be explained in a footnote.

Designation and location of property or plant, character of business, and title under which held (a)	Total revenue during the year (Acct. 502) (b)	Total expenses during the year (Acct. 534) (c)	Total taxes appli- cable to the year (Acct. 535) (d)
NONE	\$	\$	\$
	of business, and title under which held (a)	Designation and location of property of plain, character of business, and title under which held during the year (Acct. 502) (a) (b) NONE \$	Designation and location of property of plan, childer during the year (Acct. 502) (b) during the year (Acct. 534) (c) (a) \$

Railroad Annual Report R-2

		2101. MISCELLANEOUS REN	T INCOME - J1		
	Description	of Property	Name	of lessee	Amount
	Name (a)	2101. MISCELLANEOUS RENT INCOME - 510 Name of lessee Name Location (a) (b) d in cty. block 2016 St. Louis, Missouri U.S. Gov't. Corp of Engineers Total Total Coros Express (a) Source and character of receipt Gross Coros Source and character of receipt Gross (b) Source and character of receipt Gross (c) Source and character of receipt Gross Source and character of receipt Gross Source and character of receipt Source and character of receipt Source and character of receipt		of rent (d)	
	Land in cty. block 2016	St. Louis, Missouri			\$ 1,147
	Total	2102 MISCELLENAOUS	INCOME - 519		
1 1 2 3 3 4 5 6 7 8 9 9 Line No. 1 Tr 2 & Re 3 Re 4 Se 5 6 7 8 9 9 Line No. 1 Les 3 Re 9 9 Line No. 1 Les 3 Re 9 Ce 1 Les 3 Re 9 Ce 1 Les 5 nG 6 Ci 7 Ci 8 Re 9 Ce Line No.	T	4104, MRSCELLENAUUS 1			
	/		receipts	and other deductions	Net miscellaneous income (d)
			\$	\$	\$ 9,684
	Redevelopment Corporati	on per agreement dated	ities		
			+		
	lTotal	2103. MISCELLANE/JUS	RENTS - 543		
	4 1				
	Name	Location	Name		A mount charged to income (d)
	Land used for right-of-				\$
	way & track	St. Louis, Missouri	Anheuser-I	Busch, Inc.	16,533.84
	Use of City Streets (or				
	no. 39491)	St. Louis, Missouri	City of St	t. Louis	5,000.00
	City Wharf Rental Rental of track from				7,386.36
	Car storage			diarete, est des training a statistical de la	1,118,75
		2104. MISCELLANEOUS INCOM	ME CHARGES _		\$30,038.95
	De	scription and purpose of deduction from gross (a)	income		Amount (b)
					\$ 100.00
	A.A.R. Car Service Fena	lty			100.00
		lty			100.00
		lty			
		lty	,		

2201. INCOME FROM NONOPERATING PROPERTY

					「「「「「「」」」」」」」」」」」」」」」」」」」」」」」」」」」」」」」」
Line No.	Designation (a)	Revenues or income (b)	Evpenses	Net income or loss (d)	Taxes (e)
-	Rental of Alta Sita Property in Illinois	\$ 100.00	~	\$ 100.00	\$
0 m 4	Molasses Terminal - City of St. Louis	37,986.48	37,986.48 13,970.04 24,016.44	24,016.44	
r 10 1			5		
0	Total	38,086.48	38,086.48 13,970.04 24,116.44	24,116.44	
Give year. W no seps	2202. MILEAGE OPERATED (ALL TRACKS) [†] Give particulars called for concerning all tracks operated by respondent at the close of the year. Way swtiching tracks include station, team, industry, and other switching tracks for which no separate switching service is maintained. Yard switching tracks include classification, house, Switching and Terr	2203. MILEAGE OPERATI Line Haul Railways show single track only. Switching and Terminal Companies show all tracks	2203. MILEAGE OPERATED—BY STATES v single track only. Companies show all tracks	STATES	

team, servid be re	the separate service is maintained. Fait switching tracks include classification, nouse, team, industry, and other tracks switched by yard locomotives in yards where separate switching services are maintained. Tracks belonging to an industry for which no rent is payable should not be reported. Switching and Terminal Companies report on line 13 only.	y yard loc) an indus panies re	omotives in try for whi port on lin	n yards w ich no re ne 13 on	ue classii here sepa nt is paya ly.	icauon, ir irate swite ble shoule	nouse, itching uld not	IMC	owitching and Terminal Companies show all tracks	ipanies show all	tracks					
Line	e Line in use	P Owned c	Proprietary companies	Leased	Operated under contract	Operated under trackage rights	Total operated	Line No.	State	Owned	Proprietary companies	L.eased	Operated under contract	Operated under trackage	Total	
2	(a)	(q)	(c)	(p)	(e)	(i)	(g)		(a)	(q)	(2)	(p)	(c)	(f)	(g)	
-	Single or first main track	5-11		1.36		3.80	10.27		Missouri	21.7	0	2.18		1.60	25.48	
2	Second and additional main tracks								Illinois					2.71	2.71	
e	P	.39					95.									
4	turn-outs	3.99		.82		.51	5.32									
<i>s</i>		12.21		0 - 0			12.21					0		CONTRACTOR OF		
9	Total	N-14		OT-2		4•31	161.05			Total 21.70	0	2.18		4.31	28.19	
2215.	5. Show, by States, mileage of tracks owned but not operated by respondent: First main track, None	racks of	wned but	not ope	rated by	respond	lent: Fir	st main	track, None		; second and additional main tracks. None	nd additi	onal mai	in tracks	None	ad
	industrial tracks, None	, None	!			ard track	-; yard track and sidings,	ings, -	None .	- total, all tracks, NONE	tracks,]	NONE		*-		
2216.	6. Road is completed from (Line Haul Railways only)*	Haul R	ailways c	only)* -		1		to	9	Tota	Total distance.	1		İ	milos	1.11.121
2217.		nd Termi	nal Comp	vanies o	nly)* _	St.	St. Louis, Mo.	Mo.					 			akanele
2218.		ft	8-1	8-1/2	in.	2	2219. Weight of rail	ight of	85,100		ard.					M
2220.	0. Kind and number per mile of crossties	rosstie	1200200	1 Oak	Red Oak Creosoted	1	51bs	51bs. per cu.	. ft.	2908 crossties per mile	ties per	r mile				RS
2221.		fied: Fin	st main t	rack, _	None			: S	ond and additional r	nain tracks, _	None			passing tracks.	tracks.	
	cross-overs, and turn-outs, None	None				; way sv	vitching	tracks,	None.		; yard switching tracks,	acks,		None		
2222.		uring ye	ar: Numb	er of cr	ossties,	06/.	1_	average	; average cost per tie, \$ <u>0.05</u>			number of	feet(B.	; number of feet $(B\boldsymbol{.}\boldsymbol{M}\boldsymbol{.})$ of switch and	lich and	
		avera	I toost I	ve and .	et (B. M	18,00	•		85#			JC	A CE			ear
.6222	12224	uring ye	ar: I ons	(2,000	pounds).		× · · ·	elgnt p	-; weight per yard,		; average cost per ton, \$	ton, \$ <	200.00			15
		* Ins	* insert names of places.	uri (#	g	TM leage	TMileage should be state	e stated	Macherthine Bridge of the coarest hundredth of a mile.	1 of a mile.						74
					121	.51 MoPac		0	2.18							
	•			-					25.4B	Miles			-	0		

Road Initials MRS Year 19 74

2301. RENTS RECEIVABLE

Income from lease of road and equipment

Line No.	Road leased (a)	Location (b)	Name of lessee (c)	Amount of rent during year (d)
		NONE		S
2				
4			Total	

2302. RENTS PAYABLE

Rent for leased roads and equipment

ine No.	Road leased (a)	Location (b)	Name of lessor (c)	Amount of rent during year (d)
		NONE		\$
			Total	

2303. CONTRIBUTIONS FROM OTHER COMPANIES

2304. INCOME TRANSFERRED TO OTHER COMPANIES

Line No.	Name of contributor (a)	Amount during year (b)	Line No.	Name of transferee (a)	Amount during year (b)
		\$			\$
2	NONE			NONE	
5	Total		5	Total	

2305. Describe fully all liens upon any of the property of the respondent at the close of the year, and all mortgages, deeds of trust, and other instruments whereby such liens were created. Describe also all property subject to the said several liens. This inquiry covers judgment liens, mechanics' liens, etc., as well as liens based on contract. If there were no liens of any character upon any of the property of the respondent at the close of the year, state that fact.

NONE

•

Railroad Annual Report R-2

Road Initials MRS

rear 19 74

2401. EMPLOYEES, SERVICE, AND COMPENSATION

1. Give particulars of the average number of employees of various classes in the service of the respondent, of service rendered by such employees, and of compensation paid therefor during the year. Employees are to be counted and classified and their service and compensation reported in accordance with the Commission's Rules Governing the Classification of Railroad Employees and Reports of their Service and Compensation, effective January 1, 1951. 2. Averages called for in column (b) should be the average of twelve middle-of-month counts.

 If any of the general officers served without compensation or wore carried on the payrolls of another company, those facts should be stated in a footnote.
 If any compensation was paid or is payable under labor awards of the curren' year, include

5. If any compensation was paid or is payable under labor awards of the current year, include the amount applicable to the current year in column (d) and show the portion applicable to prior years (back pay) in a footnote, by groups of employees. For purposes of this report, labor awards are intended to cover adjustments resulting from the decisions of Wage Boards and voluntary awards by the respondent incident thereto.

6. This schedule does not include old-age retirements, and unemployment insurance taxes.

3. Pensioners rendering no service are not to be included in the count, nor is any compensation paid them to be included hereunder.

	Classes of employees (a)	number of employees (b)	Total service hours (c)	Total compensa- tion (d)	Remarks (c)
2 · 3 · 4 ·	Total (executives, officials, and staff assistants) Total (professional, clerical, and general) Total (maintenance of way and structures) Total (maintenance of equipment and stores) Total (transportationother than train, engine,	14 83 15 25	29,232 177,103 33,948 54,062	\$ 261,570 983,122 179,034 317,885	
ALC: N	and yard) Total (transportation-yardmasters, switch tenders, and hostlers)	10	23,162	143,785	
7 B 9	Total, all groups (except train and engine) Total (transportation—train and engine) Grand Total	83 230	183,094 500,601	1,198,157 3,083,553	

Amount of foregoing compensation (excluding back pay for prior years) that is chargeable to account No. 531, "Railway operating expenses": \$ 2,233,02(+35)

2402. CONSUMPTION OF FUEL BY MOTIVE-POWER UNITS

1. Show hereunder the quantities of the various kinds of fuel consumed by locomotives and motor or other self-propelled rail cars in the service of respondent during the year, and the

number of kilowatt-hours for such tractive equipment as was propelled by electricity. 2. The ton of 2,000 pounds should be used.

				omotives (diesel, e steam, and other)	lectric,			motor cars (gas il-electric, etc.)	oline,
Line No.	Kind of service	Diesel oil	Gasoline	Electricity	S	team	Electricity (kilowatt-	Gasoline (gallons)	Diesel oil (gallons)
	(a)	(gallons) (b)	(gallons) (c)	(kilowatt- hours) (d)	Coal (tons) (e)	Fuel oil (gallons) (f)	(g)		(i)
	Freight Passenger Yard switching	288,402							
4 5 6	Total transportation								
7	Total cost of fuel*	81,980		*****			*****		

*Show cost of fuel charged to yard and train service (accounts Nos. 2244 and 2249). The cost stated for the various kinds of fuel should be the total charges in the accounts specified, including freight charges and handling expenses. The cost stated for electric current should be the total charges in the accounts enumerated. Fuel and power consumed by the ved and special trains that are predominantly freight should be included in freight service, but where the service of mixed or special trains is predominantly passenger, the fuel and power used should be included in passenger service.

-

Road Initials MRS 74

2501. COMPENSATION OF OFFICERS, DIRECTORS, ETC.

report of the principal company in the system, with references thereto in the reports of the basic rate should be shown. other companies. Any large "other compensation" should be explained in a footnote. If salary

Give the name, position, salary, and other compensation, such as bonus, commission, gift, of an individual was changed during the year, show salary before each change as well as at close reward, or fee, of each of the five persons named in Sections 5 and 6 of Schedule 101 of this of year. If an officer, director, etc., receives compensation from more than one transportation report to whom the respondent paid the largest amount during the year covered by this report company (whether a subsidiary or not) or from a subsidiary company, reference to this fact as compensation for current or past service over and above necessary expenses incurred in should be made if his aggregate compensation amounts to \$40,000 or more and the detail as to discharge of duties, and in addition, all other officers, directors, pensioners, or employees, if division of the salary should be stated. By salary (column (c)) is meant the annual rate at which any, to whom the respondent similarly paid \$40,000 or more. If more convenient, this schedule an employee is paid, rather than the amount actually paid for a part of a year when the salary is may be filled out for a group of companies considered as one system and shown only in the changed. Also when a 10 percent (or other percent) reduction is made, the net rate and not the

Line No.	Name of person (a)	Title (b)	Salary per annum as of close of year (see instructions) (c)	Other compensation during the year (d)
1	No officer or director was comper	sated \$40,000.00 or mon	e during 1974.	\$
2				
3				
4				
5				
6				
7				
8				
9				
10				
11				
12				
13				
14				

2502. PAYMENTS FOR SERVICES RENDERED BY OTHER THAN EMPLOYEES

In the form below give information concerning payments, fees, retainers, commissions, gifts, contributions, assessments, bonuses, pensions, subscriptions, allowances for expenses, or any form of payments amounting in the aggregate of \$20,000 or more during the year to any corporation, institution, association, firm, partnership, committee, or any person (other than one of respondent's employees covered in schedule 2501 in this annual report) for services or as a donation, except that with respect to contributions under \$20,000 which are made in common with other carriers under a joint arrangement in payment for the performance of services or as a donation, each such contribution shall be reported, irrespectively of the amount thereof, if the total amount paid by all contributors for the performance of the particular service is equal to the sum of \$20,000 or more.

committees, bureaus, boards, and other organizations maintained jointly by railways shall also be included. The enumeration of these kinds of payments should not be understood as excluding other payments for services not excluded below.

To be excluded are: Rent of buildings or other property, taxes payable to the Federal, State, or local Governments, payments for heat, light, power, telegraph, and telephone services, and payments to other carriers on the basis of lawful tariff charges or for the interchange of equipment between carriers, as well as other payments for services which both as to their nature and amount may reasonably be regarded as oridinary connected with the routine operation, maintenance or construction of a railroad, but any special and unusual payments for services should be reported. Payments of \$20,000 or more to organizations maintained jointly by railways with other railways are not to be excluded even if their services are regarded as routine.

To be included are, among others, payments, directly or indirectly, for legal, medical, engineering, advertising, valuation, accounting, statistical, financial, education, entertainment, charitable, advisory, defensive, detective, development, research, appraisal, registration, purchasing, architectural, and hospital services; payments for expert testimony and for handling wage disputes; and payments for services of banks, bankers, trust companies, insurance companies, brokers, trustees, promoters, solicitors, consultants, actuaries, investigators, inspectors, and efficiency engineers. Pay ents to the various railway associations, commissions,

If more convenient, this schedule may be filled out for a group of roads considered as one system and shown only in the report of the principal road in the system with references thereto in the reports of the other roads.

If any doubt exists in the mind of the reporting officer as to the report-ability of any type of payment, request should be made for a ruling before filing this report.

Line No.	Name of recipient	Nature of service	Amount of payment
NO.	(a)	(b)	(c)
1	Association of American Railroads - 1	<u>lembership</u>	° 2,514
2 3	National Ry. Labor Conference	Assessments & Membership	689
4 5 6			
7 8			
9			
11			
13		Total	3,203

2601. STATISTICS OF RAIL-LINE OPERATIONS. [For Road Haul Traffic Only]

Give the various statistical items called for concerning the rail-line operations of respondent's road during the year. Moreor car and trailer miles, if any, should be included. Highway traffic to be excluded. Locomotive unit-miles should include all miles made by each locomotive unit. Use 150 pounds as the average weight per passenger and four tons as the average weight of contents of each head-end car.

Line No.	Item (a)	Freight trains (b)	Passenger trains (c)	Total transporta- tion service (d)	Work trains
1	Average mileage of road operated (whole number required)				****
2	Total (with locomotives)		the second second second second		
3	Total (with motorcars)				
4	Total train-miles				
	Locomotive unit-miles NOT A	PLICABLE			
5 .	Road service		and the second		XXXXXX
6	Train switching				XXXXXX
7	Yard switching				XXXXXX
8	Total locomotive unit-miles				XXXXXX
	Car-miles				
9	Loaded freight cars				XXXXXX
10	Empty freight cars				XXXXXX
11	Caboose				XXXXXX
12	Total freight car-miles				XXXXXX
13	Passenger coaches				XXXXXX
14	Combination passenger cars (mail, express, or baggage, etc., with passenger)				****
15	Sleeping and parlor cars				XXXXXX
16	Dining, grill and tavern cars				XXXXXX
17	Head-end cars				XXXXXX
18	Total (lines 13, 14, 15, 16 and 17)				XXXXXX
19	Business cars				XXXXXX
20	Crew cars (other than cabooses)				XXXXXX
21	Grand total car-miles (lines 12, 18, 19 and 20)				XXXXXX
	Revenue and nonrevenue freight traffic				
22	Tons—revenue freight	XXXXXX	XXXXXX		XXXXXX
23	Tons-nonrevenue freight	XXXXXX	XXXXXX		XXXXXX
24	Total tons—revenue and nonrevenue freight	XXXXXX	XXXXXX		XXXXXX
25	Ton-miles-revenue freight	XXXXXX	XXXXXX		XXXXXX
26	Ton-miles-nonrevenue freight	XXXXXX	XXXXXX		XXXXXX
27	Total ton-miles-revenue and nonrevenue freight	XXXXXX	XXXXXX		яххххх
	Revenue passenger traffic			-	
28	Passengers carried—revenue	XXXXXX	XXXXXX		XXXXXX
29	Passenger-miles—revenue	*****	XXXXXX		XXXXXX

NOTES AND REMARKS

Road Initials MR.S

Year 1974

2602. REVENUE FREIGHT CARRIED DURING THE YEAR (For Road Hard Traffic Only)

1. Give the particulars called for concerning the commodities carried by the respondent during the year, the revenue from which is includible in account No. 10%, Freight, on the basis of the 2digit codes named in 49 C.F.R. 123.52, by Order of September 13, 1963. In stating the number of tons received from connecting carriers (c), include all connecting carriers, whether rail or water and whether the freight is received directly or indirectly (as through elevators).

Under Order of December 16, 1964, traffic involving less than three shippers reportable in any one commodity class may be excluded from this schedule, but must be submitted unbound in a separate schedule supplemental to this one and marked Supplemental. Tra copies of Schedule 2602 may be obtained upon request to the interstate Commerce Commission, Bureau of Accounts. Washington, D.C., 20423. If a supplemental schedule is filed, check the space provided at the bottom of this schedule. Supplemental reports will be withheld from public inspection.
 Particulars for Codes 01 to 46 inclusive, should include all traffic moved in lots of 10,000 pounds or more. Forwarder traffic includes freight traffic shipped by or consigned to any forwarder holding a permit under part IV of the Interstate Commerce Act. Code 47 should include all traffic moved in lots of less than 10,000 pounds.
 Gross freight revenue means respondent's gross freight revenue without adjustment for absorption or corrections.

Commodity Revenue freight in tons (2,000 pounds) Line Description Code Originating on Received from Total Gross freight No. No. respondent's connecting carried revenue road carriers (dollars) (a) (b) (c) (d) (e) Farm products 01 Forest products ... 08 Fresh fish and other marine products____ 09 4 Metallic ores -NOT_APPLICABLE 5 Coal ___ 11 Crude petro, nat gas, & nat gsin --6 13 Nonmetallic minerals, except fuels____ 14 8 Ordnance and accessories ____ 19 5 Food and kindred products ____ 20 10 Tobacco products_ 21 11 Textile mill products____ 22 12 Apparel & other finished tex prd inc knit ---23 13 Lumber & word products, except furniture _ 24 14 Furniture and fixtures ____ 25 Pulp, paper and allied products -15 26 16 Printed matter ____ 27 17 Chemicals and allied products-28 18 Petroleum and coal products 29 19 Rubber & miscellaneous plastic products _ 30 20 Leather and leather products____ 31 21 Stone, clay, glass & concrete prd_ 32 22 Primary metal products _ 33 23 Fabr metal prd, exc ordn, machy & transp 34 24 Machinery, except electrical____ 35 25 Electrical machy, equipment & supplies____ 36 26 Transportation equipment ____ 37 27 Instr. phot & opt gd, watches & clocks_ 38 28 Miscellaneous products of manufacturing.____ 39 29 Waste and scrap materials__ 40 30 41 Containers, shipping, returned empty ____ 31 42 32 Freight forwarder traffic____ 44 33 Shipper Assn or similar traffic 45 34 Misc mixed shipment exc fwdr & shpr assn___ 45 35 Total, carload traffic -36 Small packaged freight shipments _____ 47 37 Total, carload & icl traffic -

1 !This report includes all commodity statistics for the period covered. 11A supplemental report has been filed covering traffic involving less than three shippers reportable in any one commodity code.

1 ISupplemental Report NOT OPEN TO PUBLIC INSPECTION.

ABBREVIATIONS USED IN COMMODITY DESCRIPTIONS

Assn Exc	Association Except	Inc Instr	Including Instruments	Nat Opt	Natural Optical	Prd	Products
Fabr	Fabricated	LCL	Less than carload	Orda	Ordnance	Shpr Tex	Shipper Textile
Fwdr	Forwarder	Machy	Machinery	Petro	Petroleum	Transp	Transportation
Gd	Goods	Misc	Miscellaneous	Phot	Photographic		runsportation
Gsin	Gasoline						

Railroad Annual Report R-2

LIVI CLE			
	EDELCHT TRAFFIC		
	FREIGHT TRAFFIC	44,171	21,01
1	Number of cars handled earning revenue-loaded	565	1,51
2	Number of cars handled earning revenue-empty		
3			
4	Number of cars handled at cost for tenant companies-empty		
5	MTS over DM Ar incl.	in 36,252	T
6 7	Number of cars handled not carning revenue-loaded Number of cars handled not carning revenue-empty Total number of cars handledthis.	80.988	22,55
/	PASSENGER TRAFFIC		
8	Number of cars handled earning revenue-loaded		
9	Number of cars handled earning revenue-empty		
10	Number of cars handled at cost for tenant companies—loaded		
11	Number of cars handled at cost for tenant companies—empty	NON	E
12	Number of cars handled not earning revenue-loadcd		
13	Number of cars handled not earning revenue—empty		
14	Total number of cars handled		
15	Total number of cars handled in revenue service (items 7 and 14)		1
16	Total number of cars handled in work service		
			1
Num	ber of locomotive-miles in yard-switching service: Freight, 229, 314	; passenger,;	

[For Switching or Terminal Companies Only]

Give particulars of cars handled during the year. With respect to the term "cars handled" it should be observed that, when applied to switching operations, the movement of a car from the point at which a switching company receives it, whether loaded or empty, to the point where it is loaded or unloaded or delivered to another connecting line is to be counted as one car handled. The return of a car, whether loaded or empty, from the point where it is loaded or unloaded, to the point of delivery is to be counted as one car handled. No incidental movement is to be considered, unless such incidental movement involves the receipt of additional revenue. When applied to terminal operations, such as union station, bridge, ferry, or other joint facility terminal operations. the term "cars handled" includes all cars for which facilities are furnished.

Switching operations

The number of locomotive-miles in yard-switching service should be computed in accordance with account No. 816, "Yard switching locomotive-miles."

Item

2701. SWITCHING AND TERMINAL TRAFFIC AND CAR STATISTICS

Road Initials MRS

Terminal operations

Year 19 74

Total

(d)

65,181 2,108

36,252

36

Line No.

2891. INVENTORY OF EQUIPMENT

INSTRUCTIONS

1. Give particulars of each of the various classes of equipment which respondent owned or leased during the year.

2. In column (c) give the number of units of equipment purchased, built in company shops, or otherwise acquired.

3. Units leased to others for a period of one year or more are reportable in column (i); units temporarily out of respondent's service and rented to others for less than one year are to be included in column (e); units rented from others for a period less ti.an one year should not be included in column (f). Units installed during the year and subsequently leased to others for a year or more should be shown as added in column (c), as retired in column (d), and included in column (i).

4. For reporting purposes, a "locomotive unit" is a self-propelled vehicle generating or converting energy into motion, and designed solely for moving other equipment. (A locomotive tender should be considered as a part of the locomotive unit.) A "self-propelled car" is a rail motor car propelled by electric motors receiving power from third rail or overhead, or internal combustion engines located on the car itself. Trailers equipped for use only in trains of cars that are self-propelled are to be included as self-provelled equipment.

5. A "Diesel" unit includes all units propelled by diesel internal combustion engines irrespective of final drive, and whether power may at times be supplied from an external conductor. An "Electric" unit includes all units which receive electric power from an overhead

contact wire or third rail, and use the power to drive one or more electric motors that propel the vehicle. An "Other" unit includes all units other than diesel or electric, e.g., steam gas turbine. Show the types of other units, service and number, as appropriate, in a brief description sufficient for positive indentification.

6. Column (h) should show aggregate capacity for all units reported in column (g), as follows: For locomotive units, report the manufacturers' rated horsepower (the maximum continuous power output from the diesel engine'or engines delivered to the main generator or generators for tractive purposes); or tractive effort of steam locomotive units; for freight-train cars report the nominal capacity (in tons of 2,000 lbs.) as provided for in Rule 86 of the AAR Code of Rules Governing Cars in Interchange. Convert the capacity of tank cars to capacity in tons of the commodity which the car is intended to carry customarily; for passenger-train cars report the number of passenger seats available for revenue service, counting one passenger to each berth in sleeping cars.

7. Freight-train car type codes shown in column (a) correspond to the AAR Multilevel Per Diem Master List. Dashes are used in appropriate places to permit a single code to represent several car type codes. Passenger-train car types and service equipment car types correspond to AAR Mechanical Division designations. Descriptions of car codes and designations are published in *The Official Railway Equipment Register*.

UNITS OW ED, INCLUDED IN INVESTMENT ACCOUNT, AND LEASED FROM OTHERS

					Numt	ber at close	of year	Aggregate	
ine No.	ltem (a)	Units in service of respondent at beginning of year (b)	Number added during year (c)	Number retired during year (d)	Owned and used (e)	Leased from others (f)	Total in service of respondent (e+f) (g)	capacity of units re- ported in col. (g) (See ins. 6) (h)	Number leased to others at close of year (i)
-									
	LOCOMØTIVE UNITS	9	2	None	11	None	11	^(h.p.) 52,430	None
1	Diesel		Lea	110110					
2	Electric								
3	Other	9	2	None	11	None	11	*****	None
4	Total (lines 1 to 3)							(tons)	a an
.	FREIGHT-TRAIN CARS								
5	Box-general service (A-20, A-30, A-40, A-50, all	329	None	5	72	252	324	16,200	None
.	B (except B080) L070, R-00, R-01, R-06, R-07) Box-special service (A-00, A-10, B080)								
6	Gondola (All G, J-00, all C, all E)	3	None	None	None	3	3	150	
8	Hopper-open top (all H, J-10, all K)							0 500	
9	Hopper-covered (L-5)		50	None	None	50	50	2,500	
10	Tank (all T)			1997 - 1997 - 1997 - 1997 - 1997 - 1997 - 1997 - 1997 - 1997 - 1997 - 1997 - 1997 - 1997 - 1997 - 1997 - 1997 -					
11	Refrigerator-mechanical (R-04, R-10, R-11, R-12)								
12	Refrigerator-non-mechanical (R-02, R-03, R-05,					1 10	010	1.1.0 000	
	R-08, R-09, R-13, R-14, R-15, R-16, R-17)	927	43	10	917	43	960	48,000	
13	Stock (all S)								
14	Autorack (F-5, F-6)								
15	Flat (all F (except F-5, F-6, F-7, F-8-), L-2-								
	L-3-)			1					
16	Flat-TOFC (F-7-, F-8-)								
17	All other (L-0-, L-1-, L-4-, L080, L090)				1000	10,00	007	11050	
18	Total (lines 5 to 17)	1259	93	15	989	348	1337	66850	None
19	Caboose (all N)	3	None		3	None	3	xxxxxx	
20	Total (lines 18 and 19)	1262	93	15	992	348	1340	XXXXXX	
	PASSENGER-TRAIN CARS NON-SELF-PROPELLED							(seating capacity)	
21	Coaches and combined cars (PA, PB, PBO, all			N	O N	E			
22	class C, except CS3)								
22	Parlor, sleeping, dining cars (PBC, PC, PL,		1 and 1			1			
23	PO, PS, PT, PAS, PDS, all class D, PD)						•	*****	
23	Non-passenger carrying cars (all class B, CSB,				-		1		
24	PSA, IA, all class M)					1	1		

Road Initials MRS

Year 19 74

		Units in	Number	blumbar	Num	ber at close	of year	Aggregate	Number
Line No.	liem (a)	service of respondent at begin- ning of year (b)	Number added during year (c)	Number retired during year (d)	Owned and used (e)	Leased from others (f)	Total in service of respondent (e+f) (g)	capacity of units reported in col. (g) (See ins. 6) (h)	leased to others at close of year (i)
	Passenger-Train Cars—Continued Self-Propelled Rail Motorcars							(Seating capacity)	
25	Electric passenger cars (EC, EP, ET)			N	ON	E			
26	Internal combustion rail motorcars (ED, EG)								
27	Other self-propelled cars (Specify types)								
28	Total (lines 25 to 27)								
29	Total (lines 24 and 28)								
	Company Service Cars								
30	Business cars (PV)					+		xxxx	
31	Boarding outfit cars (MWX)							xxxx	
32	Derrick and snow removal cars (MWK, MWU, MWV, MWW)							xxxx	
33	Dump and ballast cars (MWB, MWD)							xxxx	
34	Other maintenance and service equipment cars							xxxx	
35	Total (lines 30 to 34)				005	0.10		xxxx	
36	Grand total (lines 20, 29, and 35)	1262	93	15	992	348	1340	xxxx	
	Floating Equipment								
37	Self-propelled vessels (Tugboats, car ferries, etc.)							xxxx	
38	Non-self-propelled vessels (Car floats, lighters, etc.)							xxxx	
39	Total (lines 37 and 38)							xxxx	

2900. IMPORTANT CHANGES DURING THE YEAR

Hereunder state the following matters, numbering the statements in accordance with the inquiries, and if no changes of the character below indicated occurred during the year, state that fact. Changes in mileage should be stated to the nearest hundredth of a mile. If any changes reportable in this scheduleoccurred under authority granted by the Commission in certificates of convenience and necessity, issued under paragraphs (18) to (22) of section 1 of the Interstate Commerce Act or otherwise, specific reference to such authority should in each case be made by docket number or otherwise, as may be appropriate.

1. All portions of road put in operation or abandoned, giving (a) termini, (b) length of road, and (c) dates of beginning operations or of abandonment.^{*}

2. All other important physical changes, including herein all new tracks built.*

3. All leaseholds acquired or surrendered, giving (a) dates. (b) length of terms, (c) names of parties, (d) rents, and (e) other conditions.

4. All agreements for trackage rights acquired or surrendered, giving (a) dates, (b) length of terms, (c) names of parties, (d) rents, and (e) other conditions.

5. All consolidations, mergers, and reorganizations effected, giving particulars.

6. All stocks issued, giving (a) purposes for which issued, (b) names of stocks, and (c) amounts issued, and describing (d) the actual consideration realized, giving (e) amounts and (f) values; give similar information concerning all stocks retired (if any).

7. All funded debt issued, giving (a) purposes for which issued. (b) names of securities and (c) amounts issued, and describing (d) the actual consideration realized, giving (e) amounts and (f) values: also give particulars concerning any funded debt paid or otherwise retired, stating (a) date acquired. (b) date retired or canceled, (c) par value of amount retired.

8. All other important financial changes.

9. All changes in and all additions to franchise rights, describing fully (a) the actual consideration given therefor, and stating (b) the parties from whom acquired; if no consideration was given, state that fact.

10. In case the respondent has not yet begun operation, and no construction has been carried on during the year, state fully the reasons therefor.

11. All additional matters of fact (not elsewhere provided for) which the respondent may desire to include in its report.

*If returns under items 1 and 2 include any first main track owned by respondent representing new construction or permanent abandonment give the following particulars: Miles of road constructed ______ Miles of road abandoned ______

The item "Miles of road constructed" is intended to show the mileage of first main track laid to extend respondent's road, and should not include tracks reloacted and tracks laid to shorten the distance between two points, without serving any new territory.

MRS Road Initials

-

Year 1974

VERIF	ICATION
the oath of the president or other chief officer of the respondent, unles	control of the accounting of the respondent. It should be verified, also, by is the respondent states on the last preceding page of this report that such oath required may be taken before any person authorized to administer an
0/	хтн
(To be made by the officer having con	trol of the accounting of the respondent)
State of	
City	55:
SCOURT of St. Louis	
	says that he is Treasurer & Controller
(Insert here the name of the affiant) of <u>Manufacturers Railway Company</u>	(insert here the official title of the affiant)
	tle or name of the respondent)
knows that such books have, during the period covered by the foregoin other orders of the Interstate Commerce Commission, effective during to best of his knowledge and belief the entries contained in the said repor- from the said books of account and are in exact accordance therewith; th	spondent and to control the manner in which such books are kept; that he ag report, been kept in good faith in accordance with the accounting and the said period; that he has carefully examined the said report, and to the t have, so far as they relate to matters of account, been accurately taken at he believes that all other statements of fact contained in the said report the business and affairs of the above-named respondent during the period
of time from and including 1974	to and including December 31, 1974
	- V.S. Judge
	(Signatute of affiant)
Subscribed and sworn to before me, a Notary Public	, in and for the State and
city	
My commission expires <u>December 6, 1977</u>	Ronald K. Stillman
	(Signature of officer authorized to administer oaths)
and the second	
	NTAL OATH hief officer of the respondent)
Miggouri	
State of HISSOUTI City }s	s:
xxxxx of St. Louis	
R. W. Chapman makes oath and	says that he is President
	(Insert here the official title of the affiant)
of Manufacturers Railway Company	
(Insert here the exact legal tit	
that he has carefully examined the foregoing report; that he believes tha said report is a correct and complete statement of the business and affairs	t all statements of fact contained in the said report are true, and that the s of the above-named respondent and the operation of its property during
the period of time from and including January 1	974 to and including December 31, 19 74
	- ferthyman
Subscribed and sworn to before me a Notary Public	(Signature of affiant)
ousserioed and sworn to service me, a	, in and for the state and
City above named, this	day ofMarch19'75
My commission expires December 6, 1977	
Aldung States	Ronald K. Stillmon
	(Signature of officer authorized to administer oaths)

Road Initials

Year 19

	Officer addr	essed				ate of lett					bject			Answer		An Date of—	swer	File num!
						or telegran	n 			(P	'age)			needed		Letter		of letter or telegra
٩	ame		Title	N	Month	Day	Year				r	r			Month	Day	Year	
				-														
		-																
				1			<u> </u>											
				1		[
				+														
				1												<u> </u>		
states of the second seco						ļ						,						
								Correc	tions				Authori	ity			Cler	k makine
Date			Page				etter or tel gram of—		tions				Authori er sendin or telegr	ng letter			con	k making rection Name)
	ion		Page				etter or te		tions		Na		er sendin	ng letter	Title		con	rection
correc	ion		Page				etter or te gram of—	le-	tions		Na		er sendin	ng letter	Title		con	rection
correc	ion		Page				etter or te gram of—	le-	tions		Na		er sendin	ng letter	Title		con	rection
correc	ion		Page				etter or te gram of—	le-	tions		Na		er sendin	ng letter	Title		con	rection
correc	ion		Page				etter or te gram of—	le-	tions		Na		er sendin	ng letter	Title		con	rection
correc	ion		Page				etter or te gram of—	le-	tions		Na		er sendin	ng letter	Title		con	rection
correc	ion		Page				etter or te gram of—	le-	tions		Na		er sendin	ng letter	Title		con	rection
correc	ion		Page				etter or te gram of—	le-	tions		Na		er sendin	ng letter	Title		con	rection
correc	ion		Page				etter or te gram of—	le-	tions		Na		er sendin	ng letter	Title		con	rection
correc	ion		Page				etter or te gram of—	le-	tions		Na		er sendin	ng letter	Title		con	rection
correc	ion		Page				etter or te gram of—	le-	tions		Na		er sendin	ng letter	Title		con	rection

Road Initials

FILL IN THIS PAGE ONLY IF YOU ARE FILING THIS REPORT WITH A STATE COMMISSION

701. ROAD AND EQUIPMENT PROPERTY

1. Give particulars of changes in accounts Nos. 731, "Road and equipment property" and 732, "Improvements on leased property," classified in accordance with the Uniform System of Accounts for Railroad Companies.

Year 19 74

2. Credit items in the entries should be fully explained.

MRS

3. Report on line 35 amounts not includable in the primary road accounts. The items re- | printed stub or column headings without specific authority from the Commission.

ported should be briefly identified and explained in a footnote. Amounts simuld be reported on this line only under special circumstances, usually after permission is obtained from the Conmission for exceptions to prescribed accounting. Reference to such authority should be made when explaining the amounts reported. Respondents must not make arbitrary changes to the printed stub or column headings without specific authority from the Commission.

Line No.	Account	Balance at beginni	ng of year	Total expenditures du	ring the year	Balance at close	of year
•0.	(a)	Entire line (b)	State (c)	Entire line (d)	State (e)	Entire line (f)	State (g)
,		35,068				35,068 558,849	
	(1) Engineering	558,849				558,849	
2	(2) Land for transportation purposes						
3	(2 1/2) Other right-of-way expenditures.	157,658		(1,369)		156,289	
4	(3) Grading	1 10000					
5	(5) Tunnels and subways	125,467				125,467	
6	(6) Bridges, trestles, and culverts	10,970				1 22/9101	
7	(7) Elevated structures	121 008		(1 206)		122 712	
8	(8) Ties	134,008		$(1,296) \\ (1,669) \\ (2,492) \\ (1,116) \\ (2,869)$		132,712 195,578	
9	(9) Rails	177 762		(2,102)		175 270	
10	(10) Other track material	177,762 81,787		(2,492)		175,270 80,671	
11	(11) Ballast	81,101				00,011	
12	(12) Track laying and surfacing	312,361 1,895		(2,869)		309,492	
13	(13) Fences, snowsheds, and signs	1,895				1,095	
14	(16) Station and office buildings	277,899 38,608		26,674		304,573	
15	(17) Roadway buildings	30,600				30,000	
16	(18) Water stations	1					
17	(19) Fuel stations	4,240		9,932		14,172	
18	(20) Shops and enginehouses	179,787		6,036		185,823	
19	(21) Grain elevators						
20	(22) Storage warehouses						
21	(23) Wharves and docks						
22	(24) Coal and ore wharves						
23	(25) TOFC/COFC terminals						
24	(26) Communication systems	12,551		5,436		17,987	
25	(27) Signals and interlockers	39,519				39,519	
26	(29) Powerplants						
27	(31) Power-transmission systems	974				974	
28	(35) Miscellaneous structures	974 5,831 9,677				5,831	
29	(37) Roadway machines	9.677		505		10.182	
30		767				974 5,831 10,182 767 56,373	
33(6)	(38) Roadway small tools	52,351		4,022		56.373	
31	(39) Public improvements-Construction -			,,,,,,,,,,,,,,,,,,,,,,,,,,,,,,,,,,,,,,,		209313	
32	(43) Other expenditures—Road	54,647				54,647	
33	(44) Shop machinery	2,092				2,092	
34	(45) Powerplant machinery	69076					
35	Other (specify & explain)	2,461,045		41,794		2,502,839	
36	Total expenditures for road	850,694				891,049	
37	(52) Locomotives	929,403		40,355 (13,970)		915,433	
38	(53) Freight-train cars	929,403				912,433	
39	(54) Passenger-train cars						
40	(55) Highway revenue equipment						
41	(56) Floating equipment	7 609				1 608	
42	(57) Work equipment	1,608 45,415 1,827,120		(7.990)		1,608	
43	(58) Miscellaneous equipment	45,415		(1,882) 24,503		43,533 1,851,623	
44	Total expenditures for equipment	1,02/,120		24,203		1,071,023	
45	(71) Organization expenses						
46	(76) Interest during construction						
47	(77) Other expenditures-General						
48	Total general expenditures		CI DRIMERATI NO REP.			francesse in the second second	
49	Total	an sure sector and a sector in the sector is					
50	(80) Other elements of investment						
51	(90) Construction work in progress	17,927		52,963 119,260		70,890	
52	Grand total	4,306,092		119.260		4,425,352	



2002. RAILWAY OPERATING EXPENSES

1. State the railway operating expenses of the respondent for the year, classifying them in accordance with the Uniform System of Accounts for Railroad Companies. 2. Any unusual accruals involving substantial amounts included in columns (b), (c), (e), and (f), should be fully explained in a footnote.

Line No.	Name of railway operating expense account		erating expenses ne year	Line No.	Name of railway operating expense account	Amount of ope for th	rating exper e year
	(a)	Entire line (b)	State (c)		(a)	Entire line (b)	State (c)
	MAINTENANCE OF WAY AND STRUCTURES	\$	\$	32	(2247) Operating joint yards and	5	5
,	(2201) Superintendence	11,018		12	terminals-Cr		
2	(2202) Roadway maintenance	211,747			(2248) Train employees		
3		42,964 9,442			(2249) Train fuel		
4	(2203) Maintaining structures	9.442			(2251) Other train expenses	6,000	
	(2203 1/2) Retirements—Road				(2252) Injuries to persons	11,594	
5	(2204) Dismantling retired road property	16,457	t	- 37	(2253) Loss and damage	75 022	
6	(2208) Road Property-Depreciation			- 38	(2254) Other casualty expenses	75,033	
7	(2209) Other maintenance of way expenses	20,319		39	(2255) Other rail and highway trans- portation expenses	121,814	
8	(2210) Maintaining joint tracks, yards, and other facilities-Dr	20,031		40	(2256) Operating joint tracks and		
9	(2211) Maintaining joint tracks, yards, and				facilities—Dr		
	other facilities-Cr			41	(2257) Operating joint tracks and facilities—CR		
0	Total maintenance of way and struc	331,978		42	Total transportation—Rail	2,121,128	
	MAINTENANCE OF EQUIPMENT				MISCELLANEOUS OPERATIONS		
1	(2221) Superintendence	38,109		43	(2258) Miscellaneous operations		
2	(2222) Repairs to shop and power- plant machinery	2,310			(2259) Operating joint miscellaneous		
3	(2223) Shop and power-plant machinery-			45	facilities—Dr (2260) Operating joint miscellaneous		
	2224) Dismantiing retired shop and power-			46	facilities—Cr Total miscellaneous		
	plant machinery						
; (2225) Locomotive repairs	199,690			operating GENERAL	-	Management and a state of the local date
2021 22	2226) Car and highway revenue equip-			47		76,043	
	ment repairs	243.988		+/	2261) Administration	1-1-90.5	
7 (2227) Other equipment repairs	243,988 15,882				80	
新潟に引					2262) Insurance	102,640	
	2228) Dismantling retired equipment				2264) Other general expenses	102,040	
		42,196			2265) General joint facilities-Dr		
	2234) Equipment—Depreciation	28,211			2266) General joint facilities-Cr	178,763	
	2235) Other equipment expenses	209211	1	52	Total general expenses	10,003	
. (2236) Joint mainteneance of equipment ex-				RECAPITULATION		
	2237) Joint maintenance of equipment ex-			53	Maintenance of way and structures	331,978	
	pensesCu	570 200					
	Total maintenance of equipment	570,386		54 N	Aaintenance of equipment	570,386	
	TRAFFIC	00 000		55	Fraffic expenses	38,323	
(2240) Traffic expenses	38,323		56 1	ransportation-Rail line	2,121,128	
	TRANSPORTATION-RAIL LINE	50.000		57 1	discellaneous operations		
C	2241) Superintendence and dispatching.	50,226		58 0	ieneral expenses	178,763	
C	2242) Station service	174,315		59	Grand total railway op-	3,240,578	
C	2243) Yard employees 1	472,111			erating expense	0,210,710	
	2244) Yard switching fuel	89,171		-			
		115,802		-			
111	2246) Operating joint yard and			-			
	terminals-Dr	5,062		-			
1		1	72.66			-	

Year 19 74 Road Initials MRS

FILL IN THIS PAGE ONLY IF YOU ARE FILING THIS REPORT WITH A STATE COMMISSION

2003. MISCELLANEOUS PHYSICAL PROPERTIES OPERATED DURING THE YEAR

Give particulars of each class of miscellaneous physical property or plant operated during the year. Group the properties under the heads of the classes of operations to which they are devoted.

title is that of ownership or whether the property is held under lease or other incomplete tille. All peculiarities of title should be explained in a footnote.

The totals of columns (b), (c), and (d) should agree with the totals of accounts Nos. 502, In column (a) give the designation used in the respondent's records and the name of the town "Revenue from miscellaneous operations," 534, "Expenses of miscellaneous operations," and or city and State in which the property or plant is located, stating whether the respondent's 535, "Taxes on miscellaneous operating property" in respondent's Income Account for the

	tear. If not, di	terences should be expla	med in a roomote.	
Line No.	Designation and location of property or plant, character of business, and title under which held (a)	Total revenue during the year (Acct. 502) (b)	Total expenses during the year (Acct. 534) (c)	Total taxes applicable to the year (Acct. 535) (d)
1	N O N E	\$	\$	\$
2 3				
4				
6 7 8				
9 10				
11 12	Total			

2301. SUMMARY STATEMENT OF TRACK MILEAGE WITHIN THE STATE AND OF TITLES THERETO AT CLOSE OF YEAR*

				Lin	e operated by	respondent			
Line	Item	Class i: L	ne owned		e of proprie- mpanies		ine operated er lease		ine operated contract
No.		Added during year	Total at end of year	Added during year	Total at end of year	Added during year	Total at end of year	Added during year	Total at end of year
	(a)	(b)	(c)	(d)	(c)	(f)	(g)	(h)	(i)
1	Miles of road		5.11			1.36		3.80	10.27
2	Miles of second main track								
3	Miles of all other main tracks								
4	Miles of passing tracks, crossovers, and turnouts		.39						.39
5	Miles of way switching tracks		3.99			.82		.51	5.32
6	Miles of yard switching tracks		12.21						12.21
7	Ail tracks		21.70			2.18		4.31	28.19
						<u> </u>		1	
			Line operate	d by responde	nt		Line owned bu operated by res		
Line	Item		ne operated kage rights	Total	line operated		ent	ponu	
No.	(j)	Added during year (k)	Total at end of year (1)	At beginn of year (m)	NAMES OF A DESCRIPTION OF A DESCRIPTION OF A DESCRIPTION		led during T year (0)	otal at end of year (p)	
1	Miles of road								
2	Miles of second main track								
3	Miles of all other main tracks								
4	Miles of passing tracks, crossovers, and turnouts		1						
5	Miles of way switching tracks-Industrial								
6	Miles of way switching tracks-Other-								
7	Miles of yard switching tracks-Indust-ial								
8	Miles of yard switching tracks-Other			-					
9	Ali tracks								
			1	<u> </u>			<u> </u>		<u> </u>
*Entr	ies in columns headed "Added during the year" should she	ow <i>net</i> increases.	*Miss Illi	ouri nois		25.4 2.7 28.1	12 19		

Year 19 74

FILL IN THIS PAGE ONLY IF YOU ARE FILING THIS REPORT WITH A STATE COMMISSION

2302. RENTS RECEIVABLE

Income from lease of road and equipment

ine Io.	Road leased	Location (b)	Name of lessee (c)	Amount of rent during year (d)
		N O	N_E	\$
			Tot	ıı

2303. RENTS PAYABLE

Rent for leased roads and equipment

Line No.	Road leased (a)	Location (b)	Name of lessor (c)	Amount of rent during year (d)	
1		N O	N_E	\$	
2 3 4					
5			Totai		
	2304. CONTRIBUTIONS FROM O	THER COMPANIES	2305. INCOME TRANSFERRED TO OTHER COMPANIES		
Line No.	Name of contributor (a)	Amount during year (b)	Name of transferee (c)	Amount during year (d)	
1		NONE	NONE	S	
2 3					
4					
6		Total	Total _		

INDEX

	Page
Affiliated companies—A mounts payable to	
Investments in	ed
and leased from others	
Balance sheet	
Capital stock	
Surplus	
Car statistics	
Changes during the year Compensation of officers and directors	
Consumption of fuel by motive-power units	
Contributions from other companies	
Debt-Funded, unmatured	
In default	
Depreciation base and rates-Road and equipment owned an	
used and leased from others	
Reserve—Miscellaneous physical property	
Road and equipment leased from others	
To others	
Owned and used	
Directors	
Compensation of Dividend appropriations	
Elections and voting powers	
Employees, Service, and Compensation	
Equipment—Classified	
Company service	
Covered by equipment obligations	
Leased from others—Depreciation base and rates Reserve	
To others—Depreciation base and rates	
Reserve	
Locomotives	
Obligations	
Owned and used—Depreciation base and rates	
Reserve Or leased not in service of respondent	
Inventory of	
Expenses—Railway operating	
Of nonoperating property	
xtraordinary and prior period items	
Floating equipment Freight carried during year—Revenue	
Train cars	
fuel consumed by motive-power units	
Cost	
funded debt unmatured	
Gage of track	
General officers	
mportant changes during year	
ncome account for the year	
Charges, miscellaneous	
From nonoperating property	
Miscellaneous	
Rent	
Transferred to other companies	
nvestments in affiliated companies	
Miscellaneous physical property	
Road and equipment property	
Securities owned or controlled through nonreporting	
subsidiaries	
Other	
avestments in common stock of affiliated companies	
ocomotive equipment	
lileage operated	
Owned but not operated	

Miscellaneous-Income	25
Charges	29
Physical property	
Physical properties operated during year	
Rent income	
Rents	29
Motor rail cars owned or leased	
Net income	
Oath	
Obligations—Equipment Officers—Compensation of	14
Officers-Compensation of	33
General of corporation, receiver or trustee	
Operating expenses-Railway	
Revenues—Railway	27
Ordinary income	
Other deferred credits	
Charges	26
Investments	
Passenger train cars	
Payments for services rendered by other than employees	33
Property (See Investments	
Proprietary companies	14
Purposes for which funded debt was issued or assumed	11
Capital stock was authorized	
Rail motor cars owned or leased	
Rails applied in replacement	
Railway operating expenses	
Revenues	
Tax accruals	
Receivers' and trustees' securities	
Rent income, miscellaneous	
Rents-Miscellaneous	31
Payable	31
Retained income—Appropriated	25
Unappropriated	10
Revenue freight carried during year	
Revenues_Railway operating	27
Revenues—Railway operating From nonoperating property	
Road and equipment property-Investment in	13
Leased from others—Depreciation base and rates	
Reserve	_ 23
To others-Depreciation base and rates	20
Reserve	
Owned—Depreciation base and rates	19
Reserve	21
Used—Depreciation base and rates	
Reserve	21
Operated at close of year	30
Owned but not operated	
Securities (See Investment)	
Services rendered by other than employees	
State Commission schedules	41-44
Statistics of rail-line operations	34
Switching and terminal traffic and car	
Stock outstanding	
Reports	
Security holders	
Voting power	
Stockholders	3
Surplus, capital	
Switching and terminal traffic and car statistics	
Tax accruals—Railway	_ 10A
Ties applied in replacement	- 30
Tracks operated at close of year	
Unmatured funded debt	
Voting powers and elections	- 39
Weight of rail	
roight of fall-	

Railroad Annual Report R-2

☆ GPO: 1974 O - 560-893 (#2)

Page No.